

Oct totprec						
		(200,300]		(–20,–5]		
		(100,200]		(-50,-20]		
		(50,100]		(–100,–50		
		(20,50]		(-200,-10		
		(5,20]		(-300,-20		
		(-5,5]				

16

12

-4

-8

Jan

12

-4

-8

Oct temp2 8

6

4

2

0

-2 -4 -6 -8

Jan temp2

8

6

4

0

-2 -4 -6

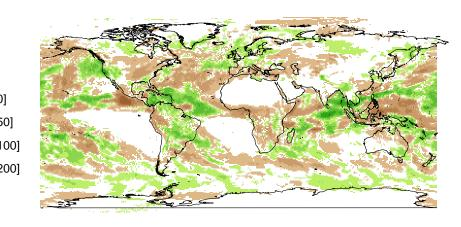
-12

8

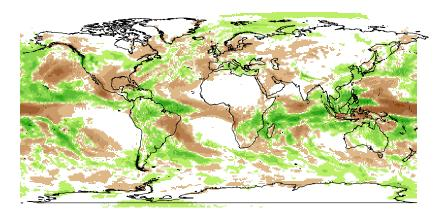
slp

-12

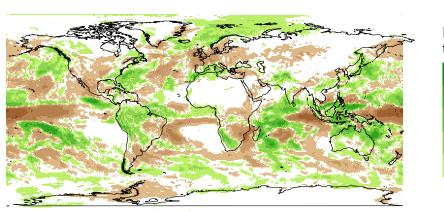
8





Nov totprec (200,300] (100,200] (50,100] (20,50] (5,20] (–5,5]



Jan totprec						
	(200,300]		(-20,-5]			
	(100,200]		(-50,-20]			
	(50,100]		(–100,–50]			
	(20,50]		(-200,-100]			
	(5,20]		(-300,-200]			
	(–5,5]					







Feb

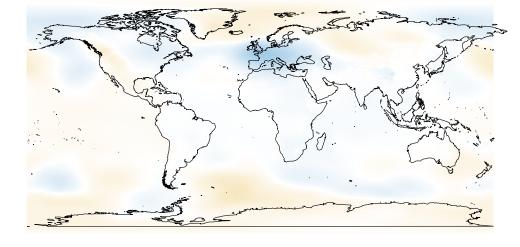
12


-4

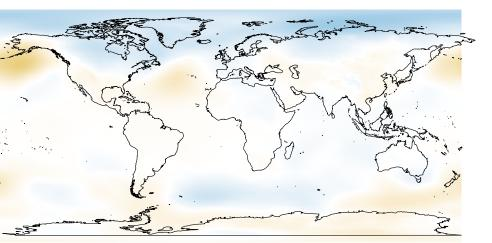
-8 -12


8

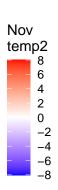
slp

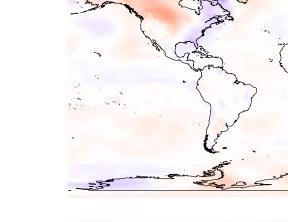


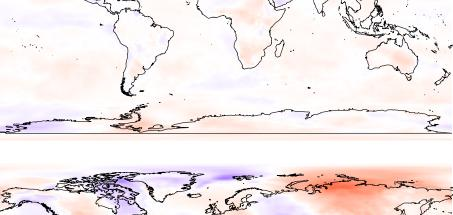


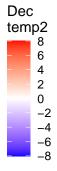


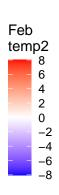


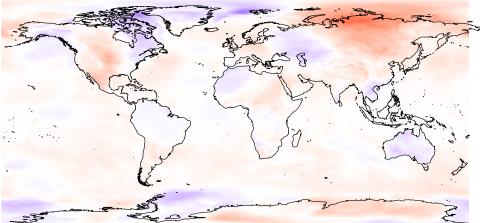


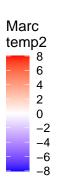




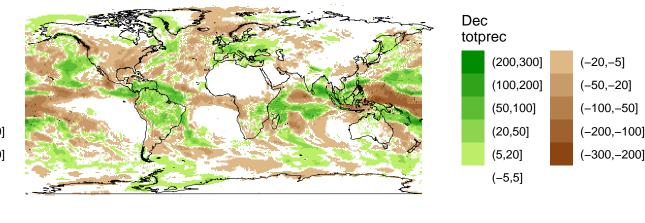








(-20,-5] (-50,-20] (-100,-50] (-200,-100] (-300,-200]



(-20,-5] (-50,-20] (–100,–50] (-200,-100] (-300,-200]

