

Oct totprec						
		(200,300]		(–20,–5]		
		(100,200]		(-50,-20]		
		(50,100]		(–100,–50		
		(20,50]		(–200,–10		
		(5,20]		(-300,-20		
		(-5,5]				

-2 -4 -6 -8 -10

Jan

-2 -4 -6 -8 -10

- 8

-2 -4 -6 -8

Jan

temp2

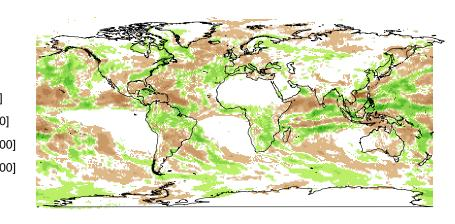
- 8

6 4 2

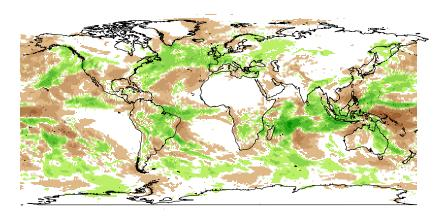
0

-2 -4 -6

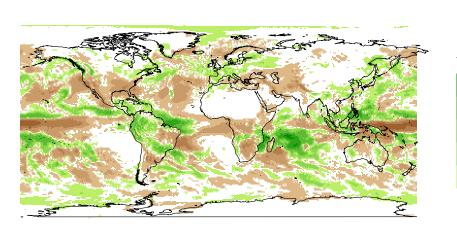
slp

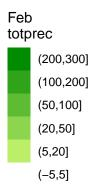


Nov totprec (200,300] (100,200] (50,100] (20,50] (5,20] (–5,5]




Jan totprec							
	(200,300]		(-20,-5]				
	(100,200]		(-50,-20]				
	(50,100]		(–100,–50]				
	(20,50]		(-200,-100]				
	(5,20]		(-300,-200]				
	(-5,5]						









Nov temp2 8

Feb

temp2

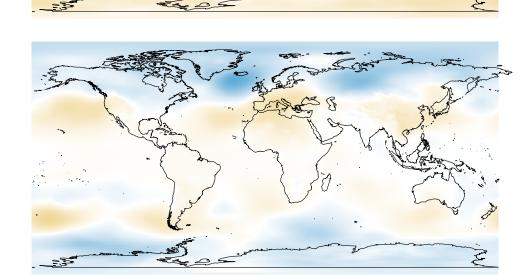
0


-2 -4 -6 -8


6

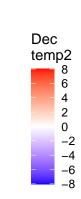
4 2 0

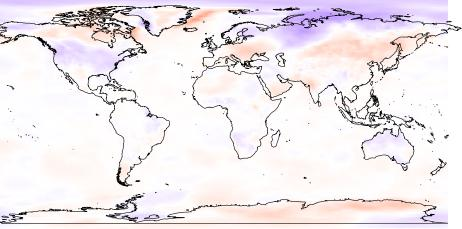
-2 -4 -6

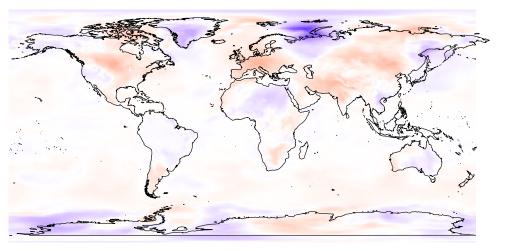







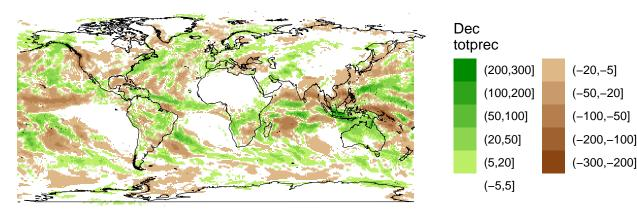


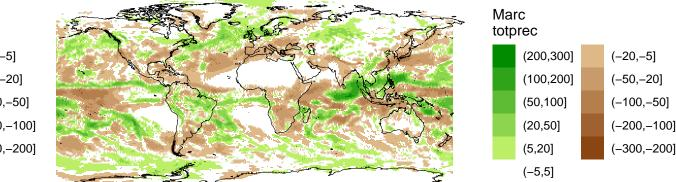












(-20,-5] (-50,-20] (–100,–50] (-200,-100] (-300,-200]