

Jan totprec

(500,600]

(400,500]

(300,400]

(200,300]

(100,200]

(50,100]

(20,50]

(5,20]

(–5,5]

(-20,-5]

(-50,-20]

(-100,-50]

(-200,-100]

(-300,-200]

(-400,-300]

20

16

12

8

0

Jan

slp

20

16

12

8

0

Oct temp2

6

-2

Jan

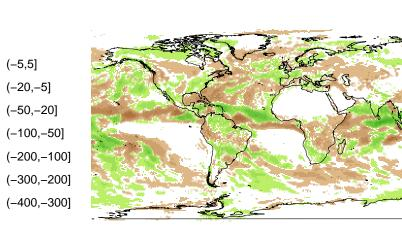
temp2


6

-2

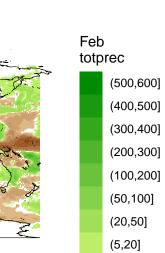
-4 -8 -12

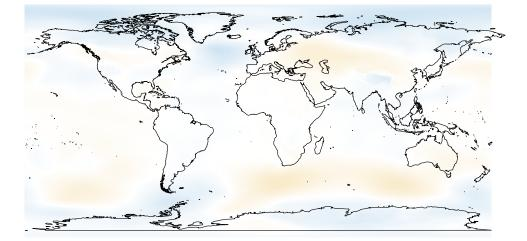
-4 -8 -12

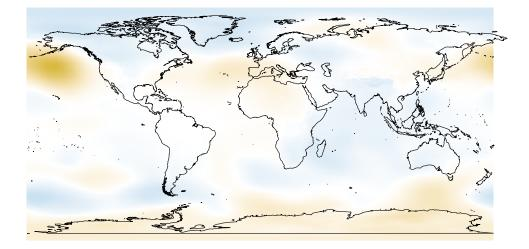


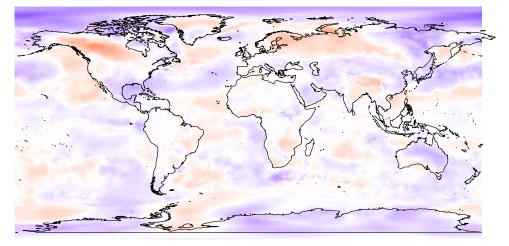


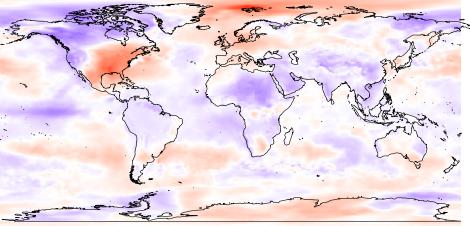
(5,20]




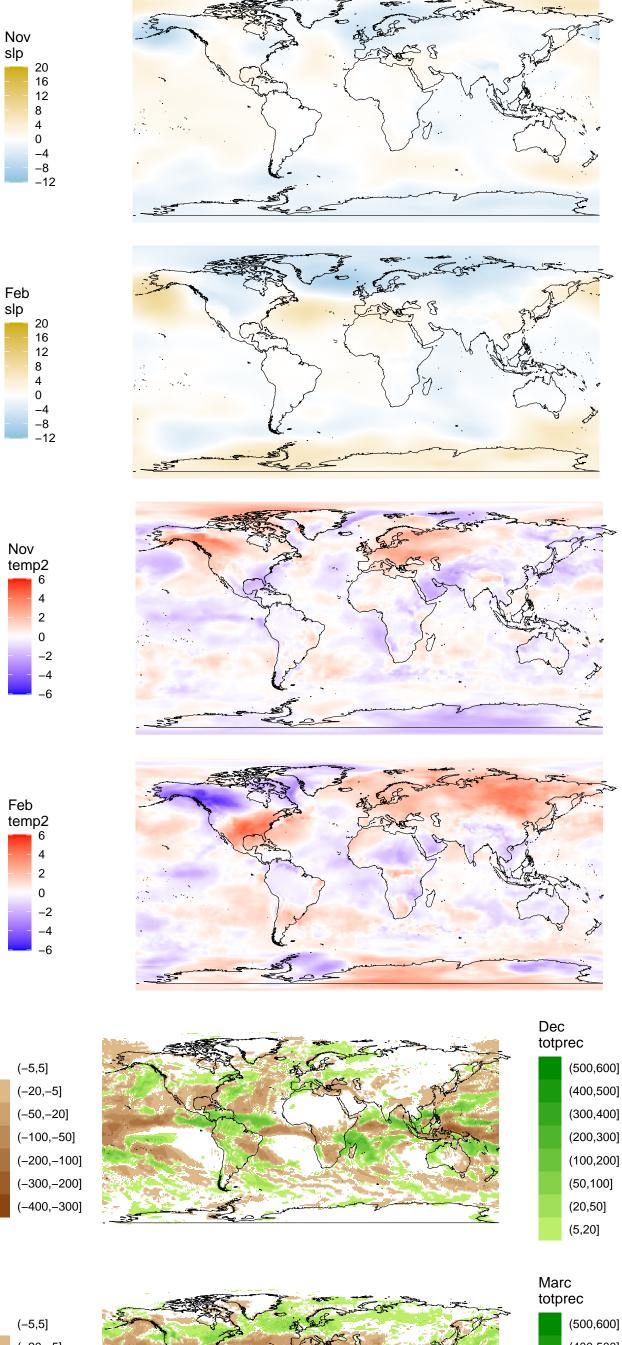


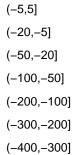


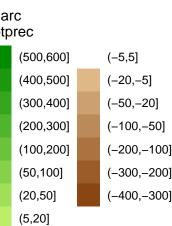












Dec slp

20 16

12

8

4 0

-4

-8 -12

Marc

20

16 12

8

4 0

-4 -8 -12

Dec temp2 6

4 2 0

-2 -4

-6

Marc temp2

> 4 2 0

-2

-4

-6

(–5,5]

(-20,-5]

(-50,-20]

(-100,-50]

(-200,-100]

(-300,-200]

(-400,-300]

slp