

Apr totprec					
		(200,300]		(–20,–5]	
		(100,200]		(-50,-20]	
		(50,100]		(–100,–50	
		(20,50]		(-200,-10	
		(5,20]		(-300,-20	
		(-5,5]			

-2 -4 -6 -8 -10 -12

-2 -4 -6 -8 -10 -12

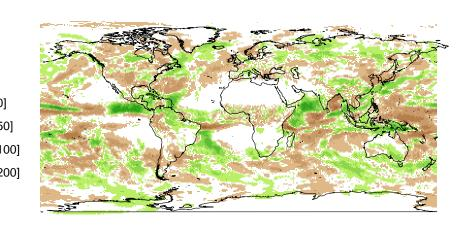
6

-2 -4 -6

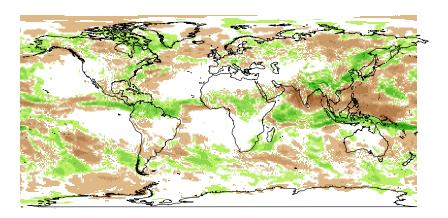
Jul

temp2

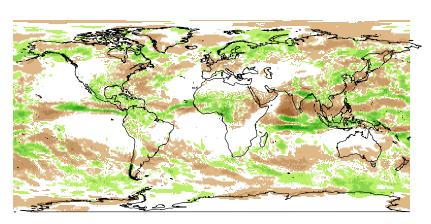
-2 -4 -6

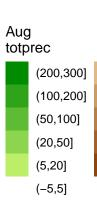


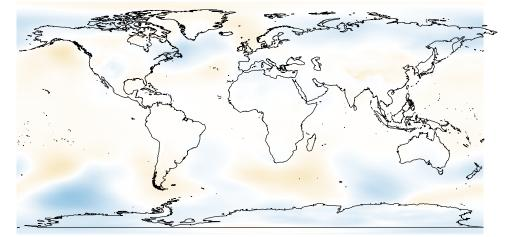
May totprec (200,300] (100,200] (50,100] (20,50] (5,20] (–5,5]

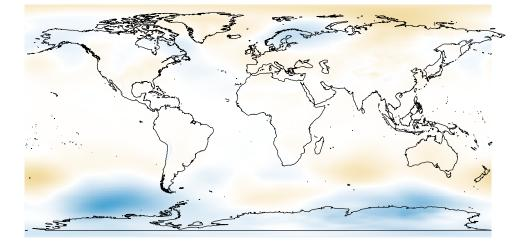


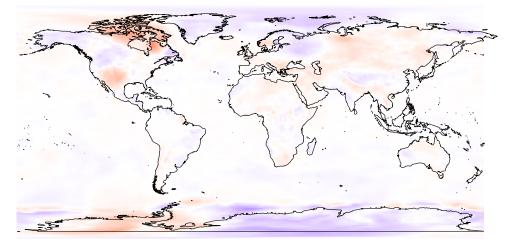
Jul totprec						
	(200,300]		(–20,–5]			
	(100,200]		(-50,-20]			
	(50,100]		(–100,–50]			
	(20,50]		(–200,–100]			
	(5,20]		(-300,-200]			
	(-5,5]					

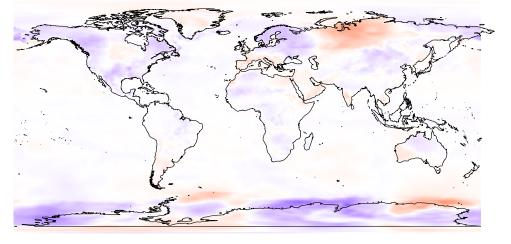

















May

temp2

6

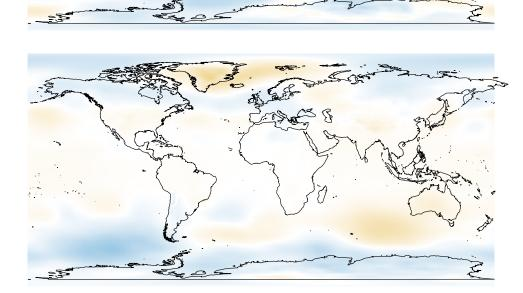
-2 -4 -6

-8


Aug


temp2


-2 -4 -6

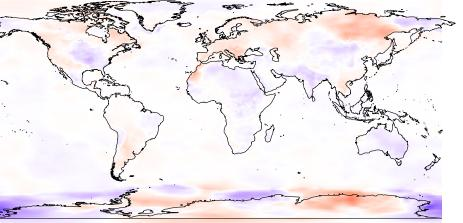


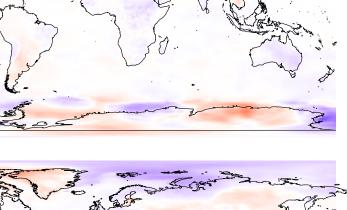
3 als

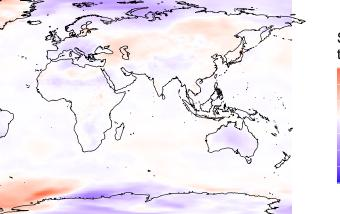







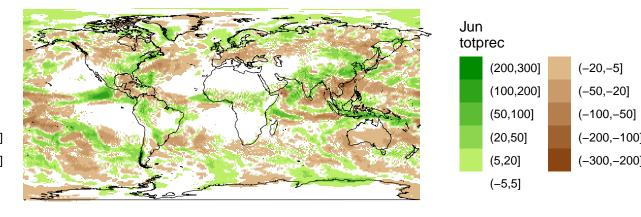








(-20,-5] (-50,-20] (-100,-50] (-200,-100] (-300,-200]



(-20,-5] (-50,-20] (–100,–50] (-200,-100] (-300,-200]

