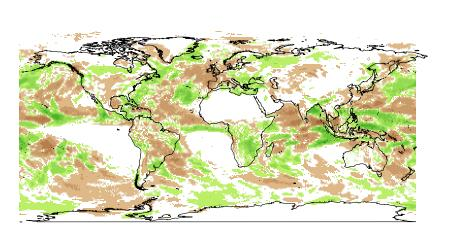


totprec							
		(300,400]		(–5,5]			
		(200,300]		(-20,-5]			
		(100,200]		(-50,-20]			
		(50,100]		(–100,–50]			
		(20,50]		(-200,-100			
		(5,20]		(-300,-200			

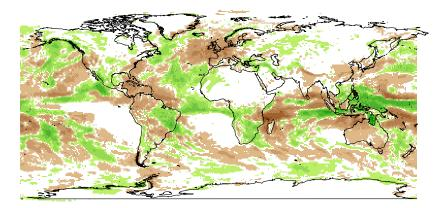


 
 Nov totp:
 (300,400]

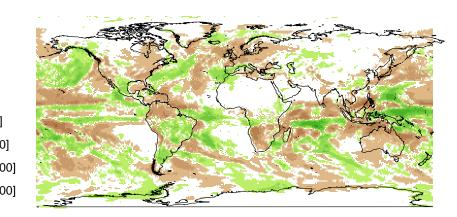
 (200,300]
 (100,200]

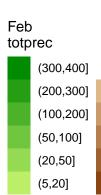
 (50,100]
 (20,50]

 (20,50]
 (5,20]




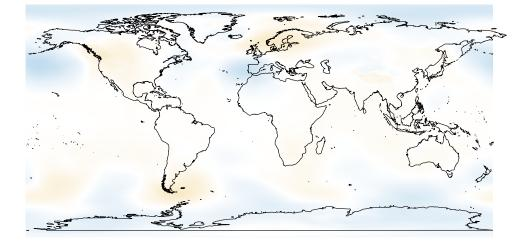
Jan totprec							
		(300,400]		(–5,5]			
		(200,300]		(–20,–5]			
		(100,200]		(-50,-20]			
		(50,100]		(–100,–50]			
		(20,50]		(–200,–100			
		(5,20]		(-300,-200			

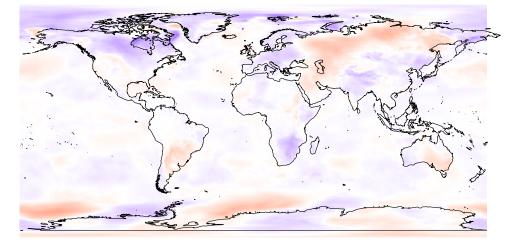


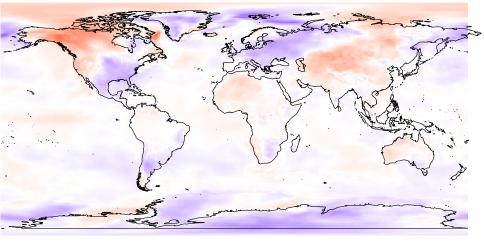


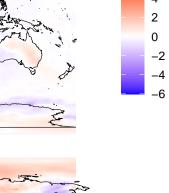
(-300,-200]











Jan temp2 6 4 2 0 -2 -2 -4 -6

20

16

12

8

4

0

-4

-8

Jan

20

16

12

8

4

0

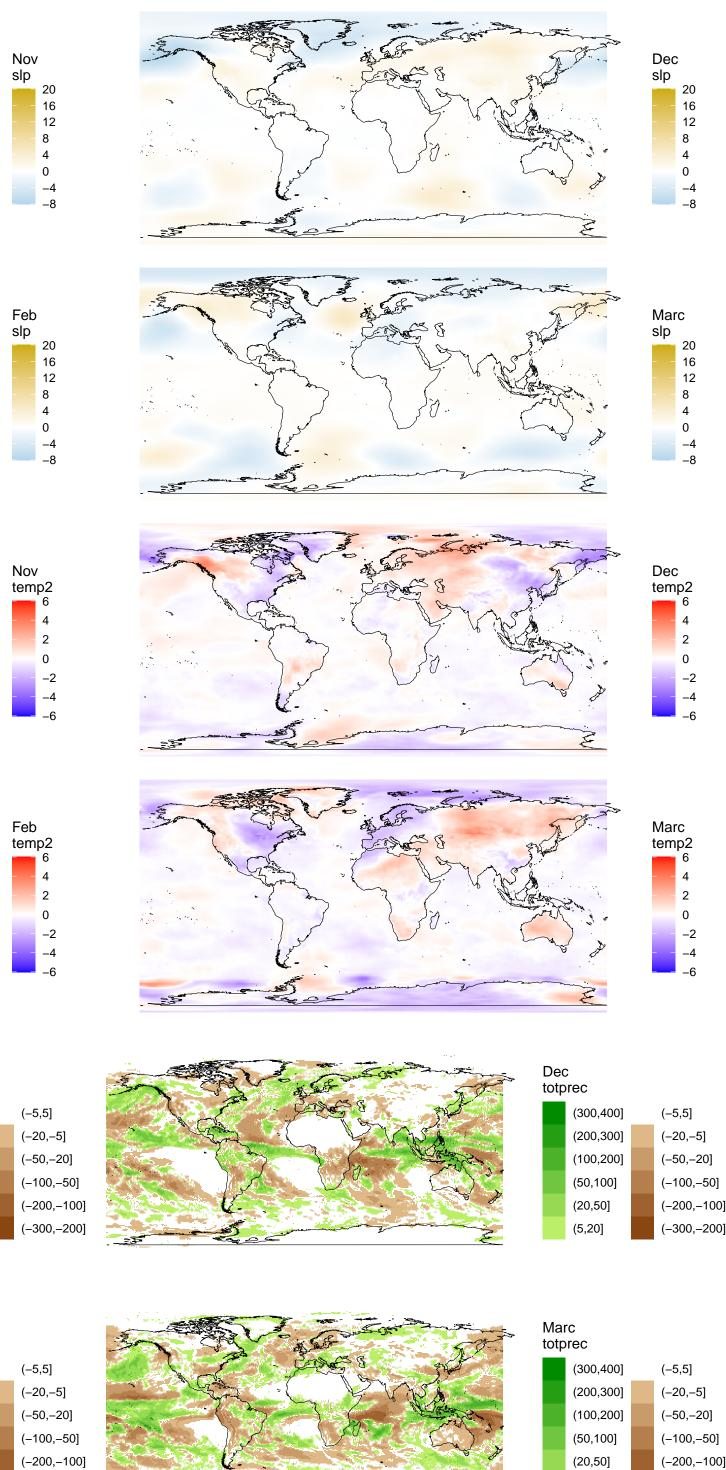
-4

-8

Oct temp2

6

slp



(-300,-200]

(5,20]