

(400,500] (-5,5] (300,400] (-20,-5) (200,300] (-50,-2) (100,200] (-100,-1) (50,100] (-200,-2)	
(200,300] (-50,-2 (100,200] (-100,- (50,100] (-200,-	
(100,200] (-100,- (50,100] (-200,-	5]
(50,100] (-200,-	20
	-5
(-1
(20,50] (-300,-	-2
(5,20] (-400,-	-3

Oct

20

16

12

0

Jan slp

20

16

12

0

-4

-8 -12

- 8

-2

-4

Jan temp2

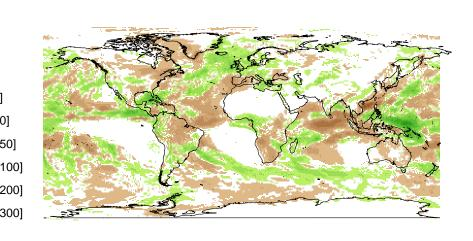
- 8


-2

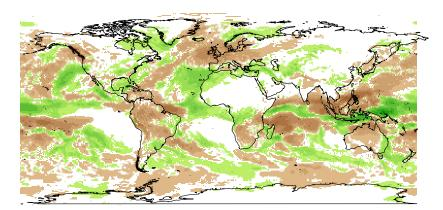
-4

-4

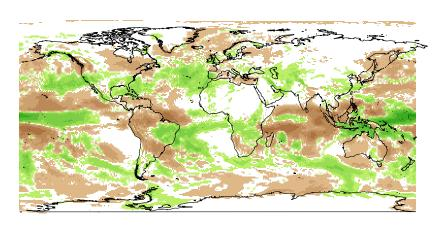
-8 -12

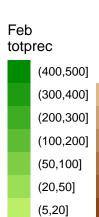


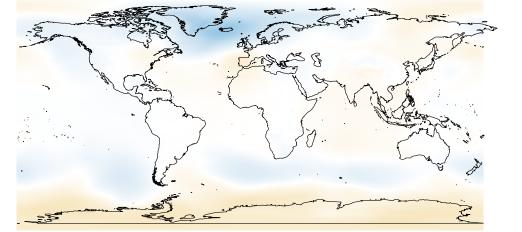


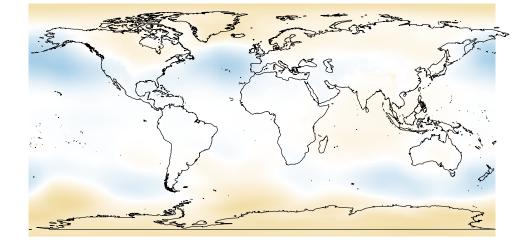


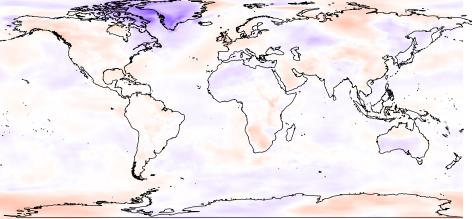
5]
–5]
–20]
0,–50]
0,–100
0,–200
0,–300

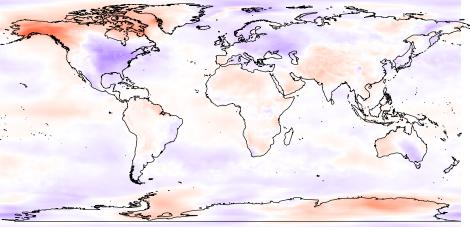


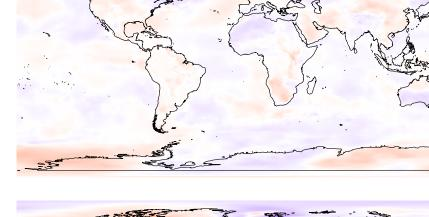


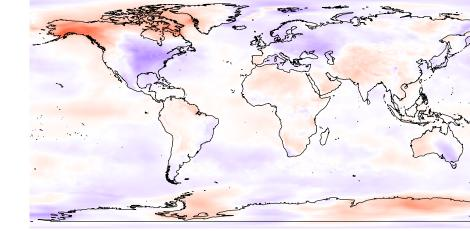


















Nov temp2

- 8

-2

-4 -6

Feb

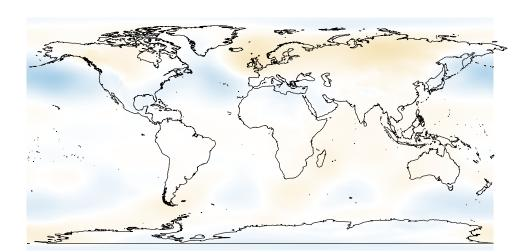
temp2

- 8

0

-2


-4

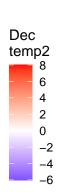


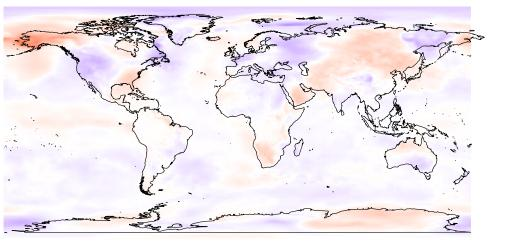


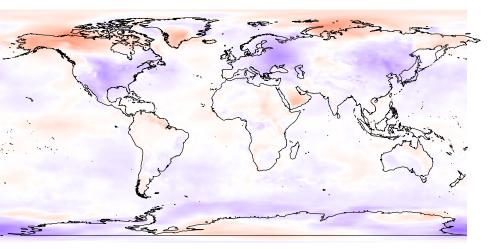
Dec slp

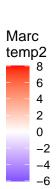
20 16











(–5,5]

(-20,-5]

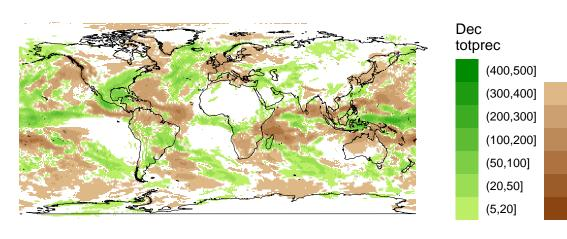
(-50,-20]

(-100,-50]

(-200,-100] (-300,-200]

(-400,-300]





(-5,5] (-20,-5] (-50,-20] (-100,-50] (-200,-100] (-300,-200] (-400,-300]

