

Oct totprec				
		(400,500]		(–5,5]
		(300,400]		(-20,-5]
		(200,300]		(-50,-20]
		(100,200]		(–100,–50]
		(50,100]		(-200,-100
		(20,50]		(-300,-200
		(5,20]		(-400,-300

Jan totprec

(400,500]

(300,400]

(200,300]

(100,200]

(50,100]

(20,50]

(5,20]

(–5,5]

(–20,–5]

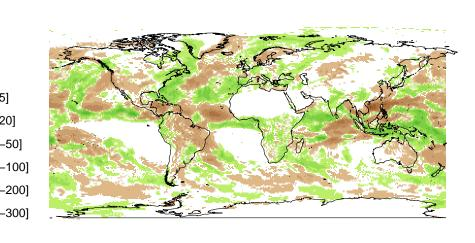
(-50,-20]


(–100,–50]

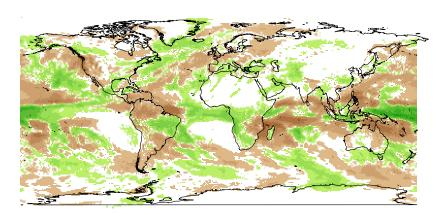
(-200,-100]

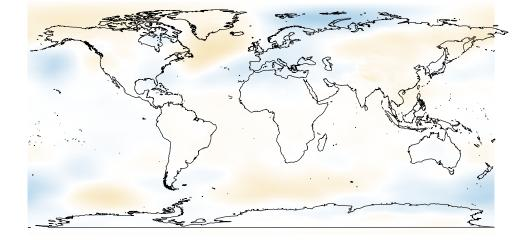
(-300,-200]


(-400,-300]

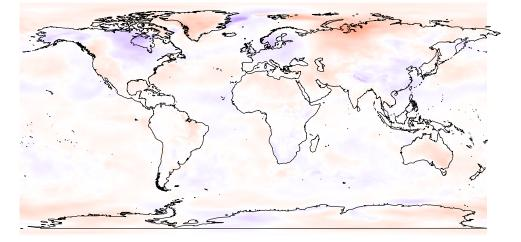


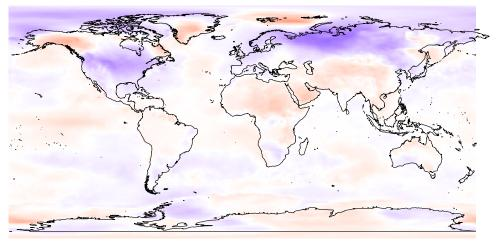





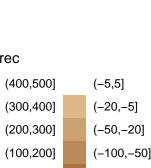












12

-8

Jan

12

-8

-12

Oct temp2

10

8

6

4

0

-2 -4 -6 -8

Jan temp2

10

8

6

4

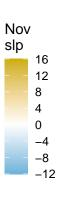
0


-2 -4 -6 -8

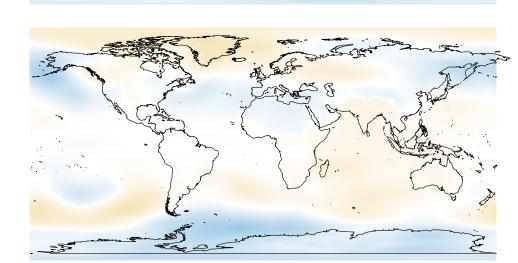
8

slp

-12









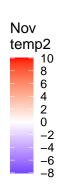
-8 -12


Dec slp

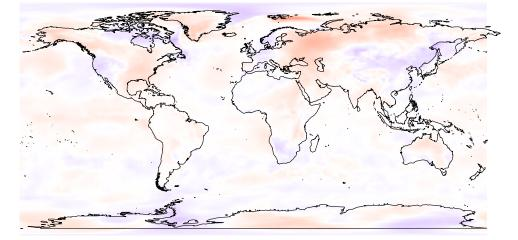
16 12

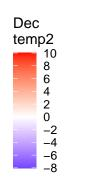
8

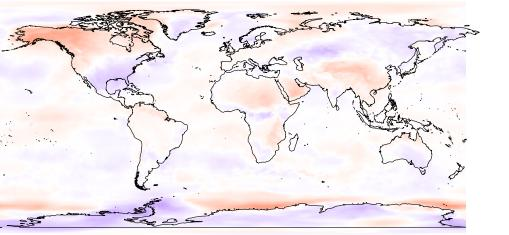
0

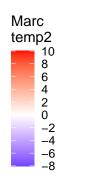




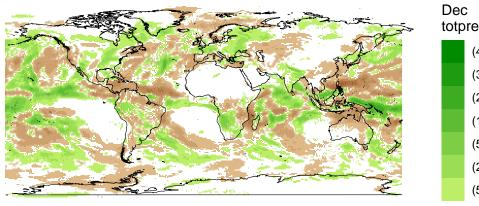


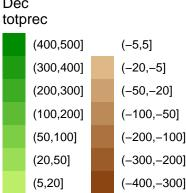






(–5,5] (-20,-5] (-50, -20](-100,-50] (-200,-100] (-300,-200] (-400,-300]





(-5,5] (-20,-5] (-50,-20] (-100,-50] (-200,-100] (-300,-200] (-400,-300]

