

Oct totprec						
		(300,400]		(-5,5]		
		(200,300]		(-20,-5]		
		(100,200]		(-50,-20]		
		(50,100]		(-100,-50]		
		(20,50]		(-200,-100		
		(5,20]		(-300,-200		

10

-2 -4 -6 -8 -10

Jan

-2 -4 -6 -8 -10

6

4

2

0

-2

-4 -6

6

4

2

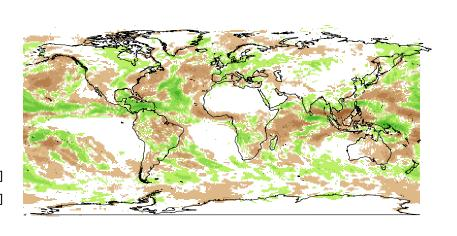
0

-2

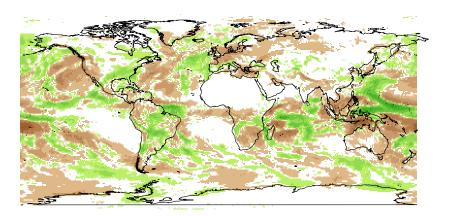
-4

-6

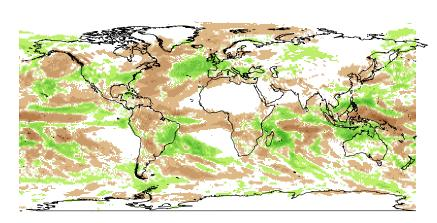
slp

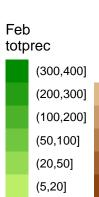


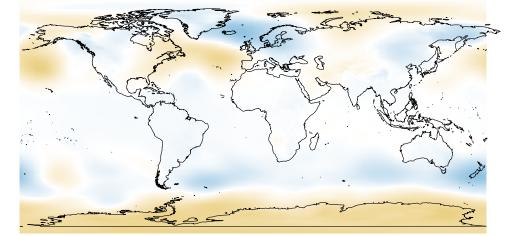
Nov totprec (300,400] (200,300] (100,200] (50,100] (20,50] (5,20]

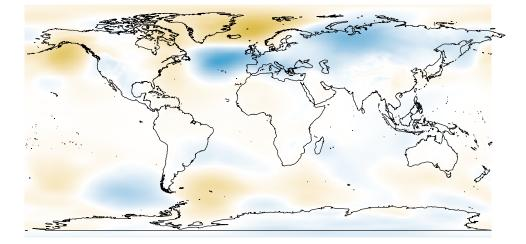


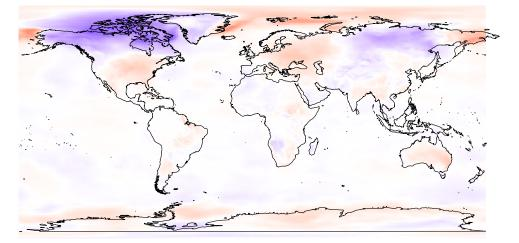
Jan totprec						
	(300,400]		(-5,5]			
	(200,300]		(-20,-5]			
	(100,200]		(-50,-20]			
	(50,100]		(–100,–50]			
	(20,50]		(–200,–100]			
	(5,20]		(-300,-200]			

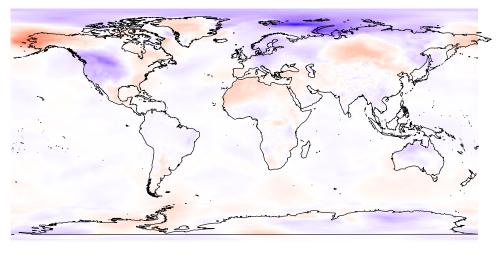


















Nov temp2

6

4

2

0

-2

-4 -6

-8

Feb

temp2

6

4

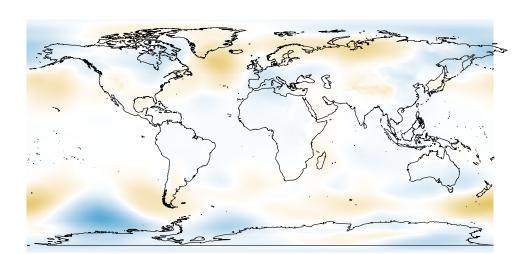
2


0


-2

-4

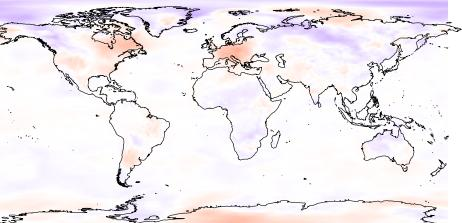
-6

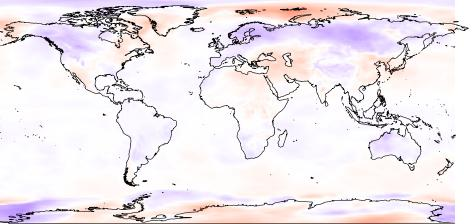


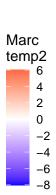




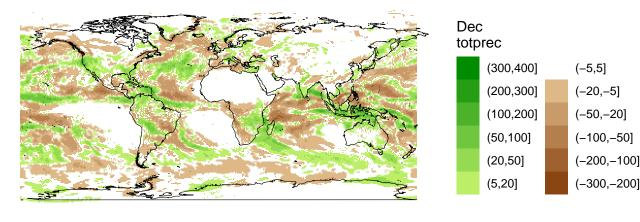








(–5,5] (-20,-5] (-50,-20] (-100,-50] (-200,-100] (-300,-200]



(-5,5] (-20,-5] (-50,-20] (-100,-50] (-200,-100] (-300,-200]

