

| Oct totprec | | | | | | |
|----------------|--|-----------|--|------------|--|--|
| | | (300,400] | | (–5,5] | | |
| | | (200,300] | | (-20,-5] | | |
| | | (100,200] | | (-50,-20] | | |
| | | (50,100] | | (–100,–50] | | |
| | | (20,50] | | (-200,-100 | | |
| | | (5,20] | | (-300,-200 | | |
| | | | | | | |

-4 -8 -12 -16

Jan

-8 -12 -16

Oct temp2

8

-2 -4 -6 -8

Jan

temp2

- 8

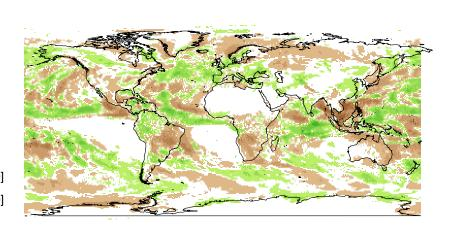
6

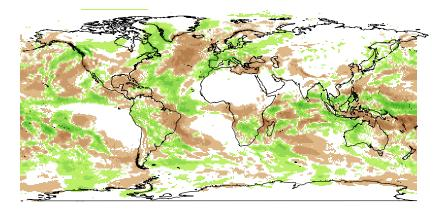
4

0

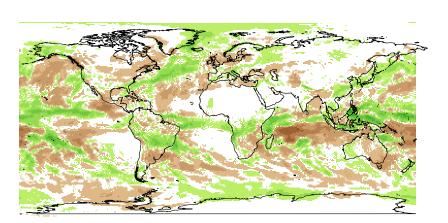
-2 -4 -6

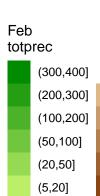
slp




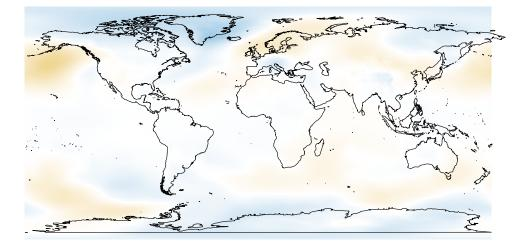


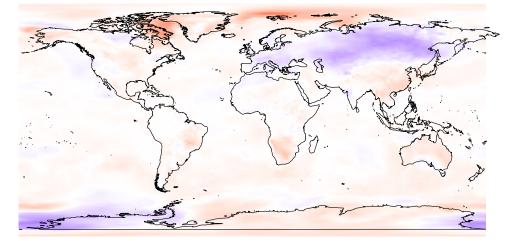
| Jan totprec | | | | | | | |
|----------------|-----------|--|-------------|--|--|--|--|
| | (300,400] | | (-5,5] | | | | |
| | (200,300] | | (–20,–5] | | | | |
| | (100,200] | | (–50,–20] | | | | |
| | (50,100] | | (–100,–50] | | | | |
| | (20,50] | | (–200,–100] | | | | |
| | (5,20] | | (-300,-200] | | | | |

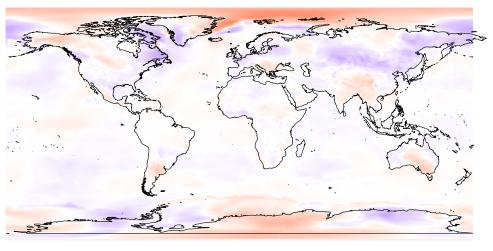


















Nov temp2

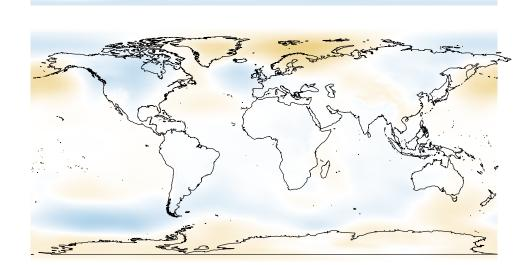
- 8


4


0

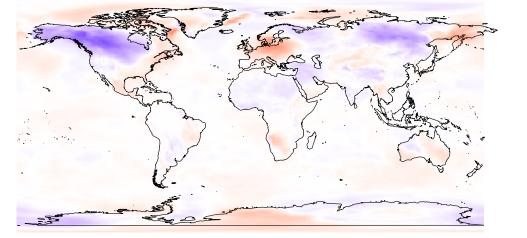
-2 -4 -6


-8

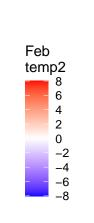


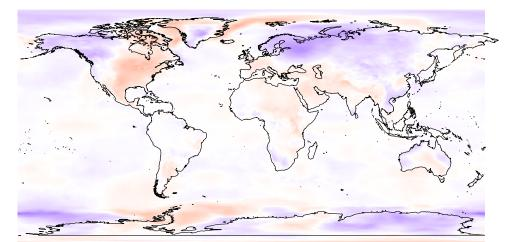


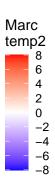




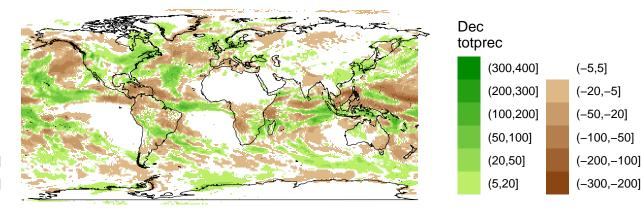








(-5,5] (-20,-5] (-50,-20] (-100,-50] (-200,-100] (-300,-200]



(-5,5] (-20,-5] (-50,-20] (-100,-50] (-200,-100] (-300,-200]

