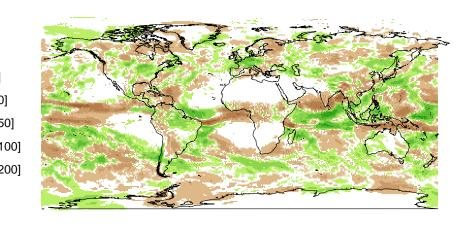


Apr totp	prec	
	(200,300]	(–20,–5]
	(100,200]	(-50,-20]
	(50,100]	(–100,–50]
	(20,50]	(–200,–100
	(5,20]	(-300,-200
	(–5,5]	



 May

 totp:

 (200,300]

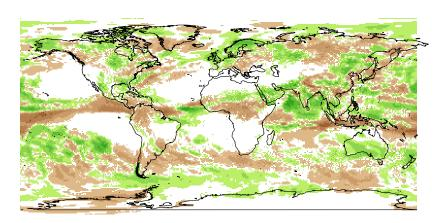
 (100,200]

 (50,100]

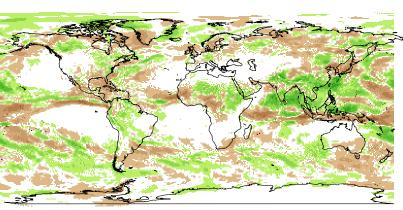
 (20,50]

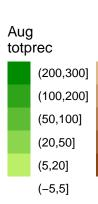
 (5,20]


 (-5,5]

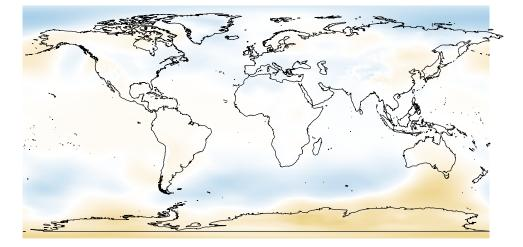


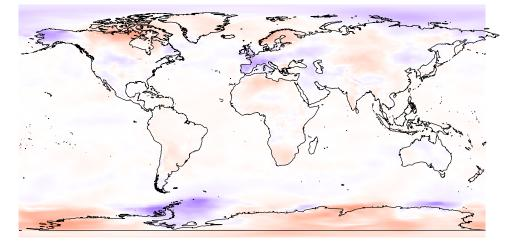
Jul totprec					
	(200,300]		(–20,–5]	and the	
	(100,200]		(–50,–20]		
	(50,100]		(–100,–50]		
	(20,50]		(–200,–100]		
	(5,20]		(–300,–200]		
	(-5,5]				

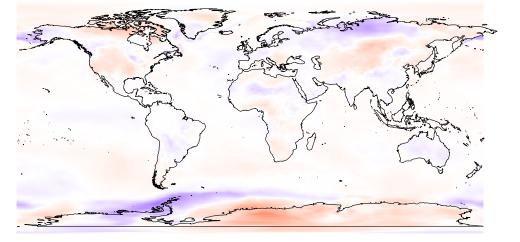


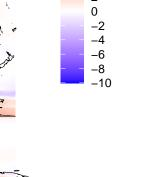












Jul

temp2

-2

-6 -8 -10

Apr

temp2

6


-4


-8

-8

-12

-12





May

temp2

4

-2

-4 -6 -8 -10

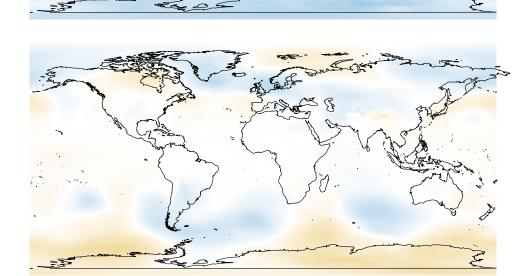
Aug


temp2

4

-2

-4 -6 -8 -10





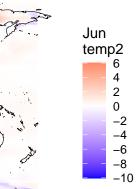
Jun

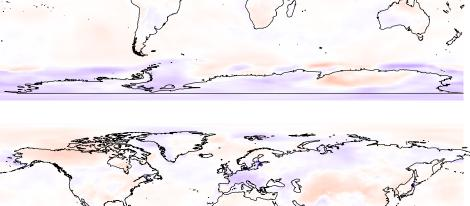
12

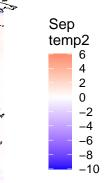
-8

-12

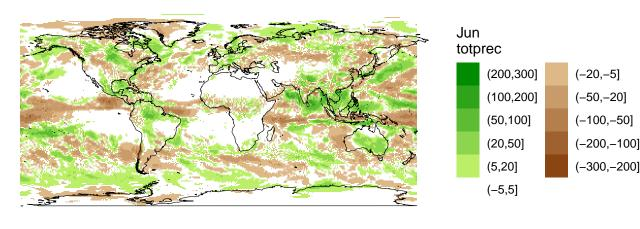
slp







(-20,-5] (-50,-20] (-100,-50] (-200,-100] (-300,-200]



(-20,-5] (-50,-20] (-100,-50] (-200,-100] (-300,-200]

