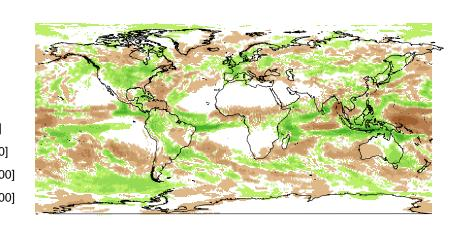


Apr totprec							
	(300,400]		(-5,5]				
	(200,300]		(–20,–5]				
	(100,200]		(-50,-20]				
	(50,100]		(–100,–50]				
	(20,50]		(–200,–100				
	(5,20]		(-300,-200				



 May

 totp:

 (300,400]

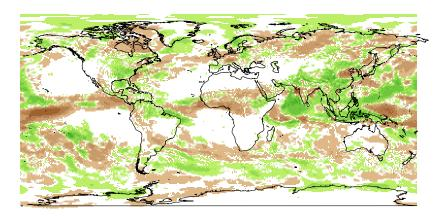
 (200,300]

 (100,200]

 (50,100]

 (20,50]

 (5,20]



Jul totp	5		
	(300,400]	(-5,5]	
	(200,300]	(–20,–5]	
	(100,200]	(-50,-20]	and the
	(50,100]	(–100,–50]	Sale of
	(20,50]	(-200,-100]	
	(5,20]	(-300,-200]	

-2 -4 -6 -8 -10 -12

-2 -4 -6 -8 -10 -12

Apr temp2

8

6

4

2

0

-2 -4 -6

Jul

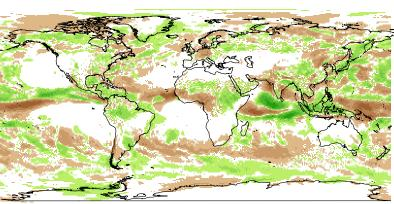
temp2

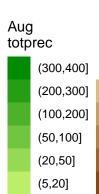
- 8

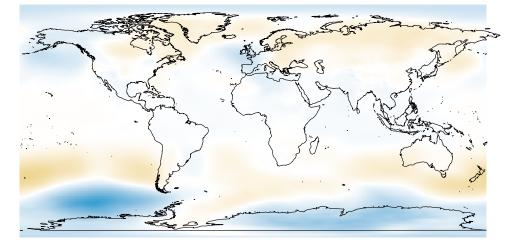
4

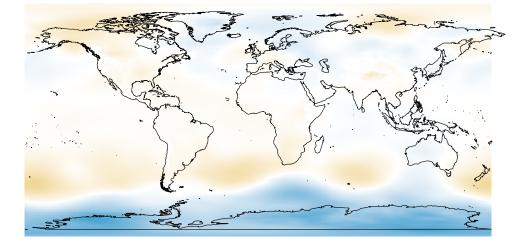
0

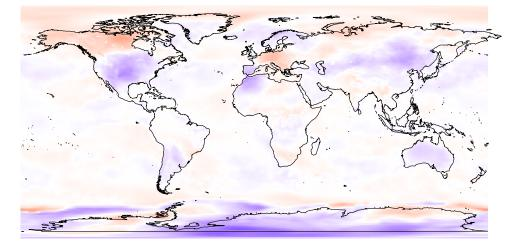
-2 -4 -6

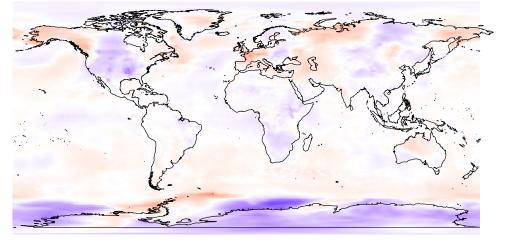


















May

temp2

8

6

4

2

0

-2 -4 -6 -8

Aug

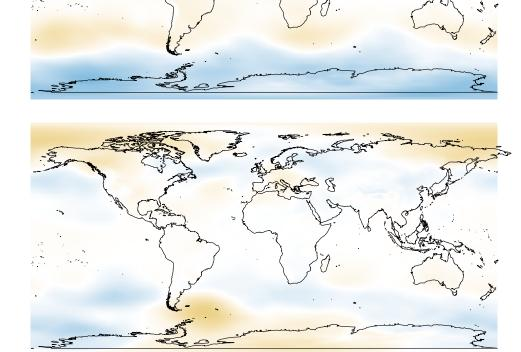
temp2


8


0

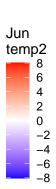
-2 -4 -6

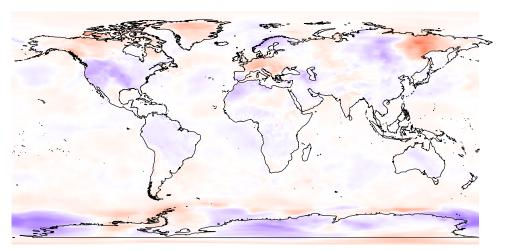
-8

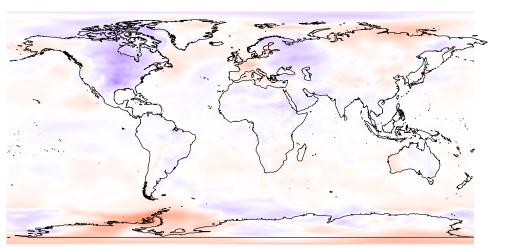


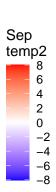




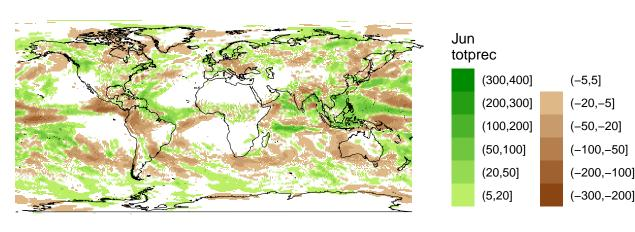












(-5,5] (-20,-5] (-50,-20] (-100,-50] (-200,-100] (-300,-200]

