

Oct totp	orec	
	(300,400]	(-5,5]
	(200,300]	(-20,-5]
	(100,200]	(-50,-20]
	(50,100]	(-100,-50
	(20,50]	(-200,-10
	(5,20]	

12

-8

Jan slp

12

8

-4

-8

8

-2 -4 -6

Jan

temp2

- 8

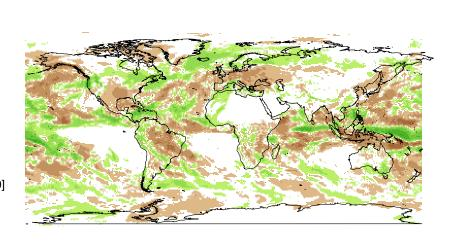
4


0

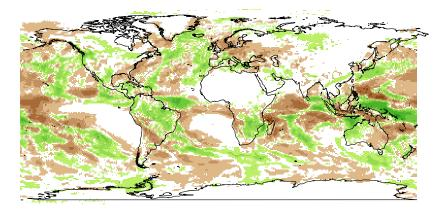
-2 -4 -6

-12

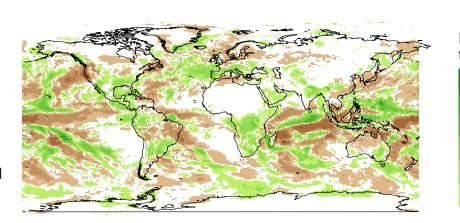
-12




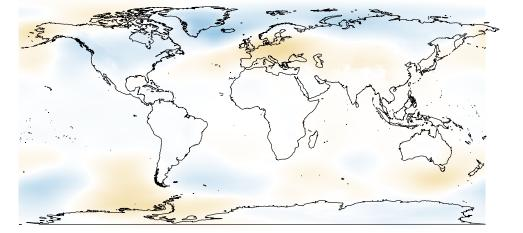


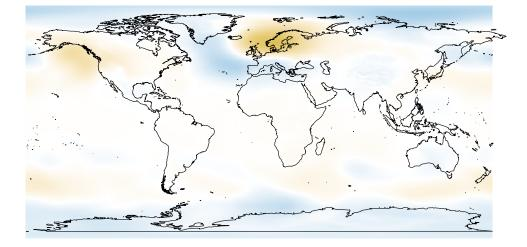


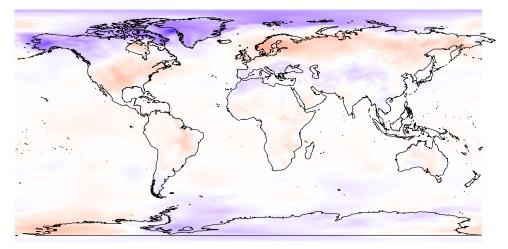
Jan totprec						
	(300,400]		(-5,5]			
	(200,300]		(-20,-5]			
	(100,200]		(-50,-20]			
	(50,100]		(–100,–50]			
	(20,50]		(-200,-100]			
	(5,20]					

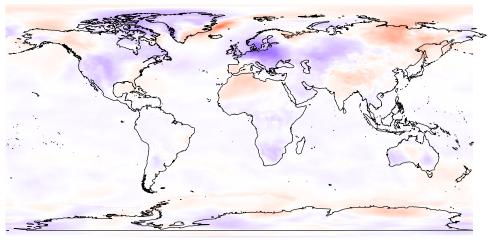


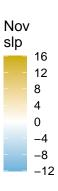















Nov temp2

Feb

temp2

8

0

-2 -4 -6

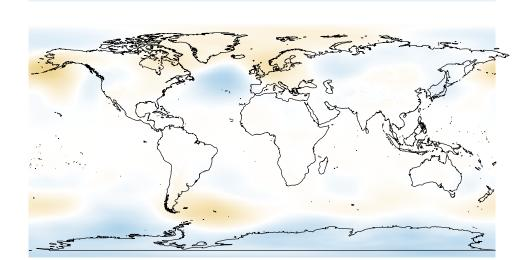
- 8

6

4

2 0

-2 -4 -6 -8





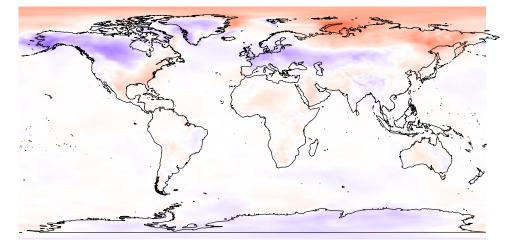
Dec slp

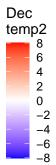
16

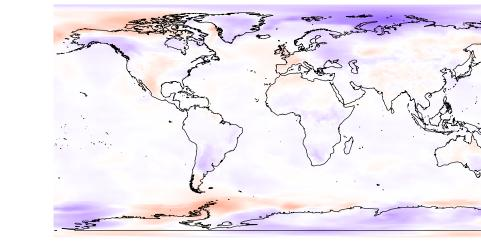
12

8

0 -4




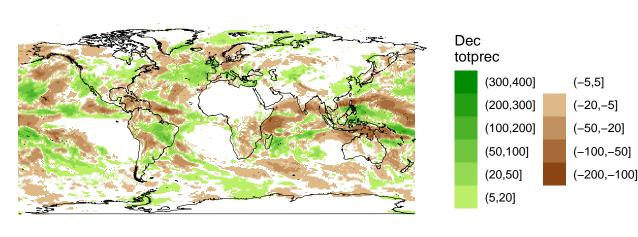






E.





(–5,5] (-20,-5] (-50,-20] (–100,–50] (-200,-100]

