

totprec					
	(400,500]		(-5,5]		
	(300,400]		(–20,–5]		
	(200,300]		(-50,-20]		
	(100,200]		(–100,–50		
	(50,100]		(–200,–10		
	(20,50]		(-300,-20		
	(5,20]				

 \cap

Jan

10

8

6 4

0

-2 -4 -6 -8

Jan

slp

10

8

6 4

0

-2 -4 -6 -8

8

6

0

Jan

temp2

- 8

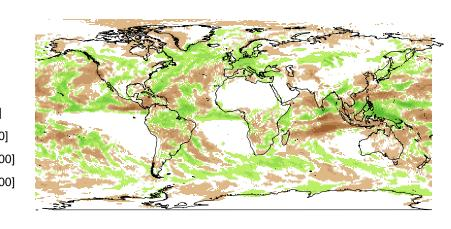
6

0

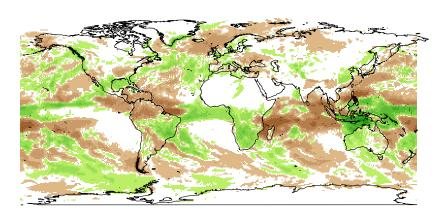
-2

-4

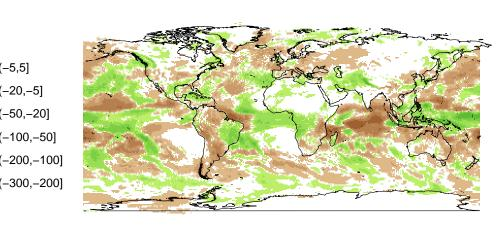
-2 -4

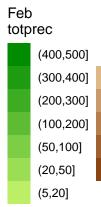



Nov totprec (400,500] (300,400] (200,300] (100,200] (50,100] (20,50] (5,20]




totprec					
	(400,500]		(-5,5]		
	(300,400]		(–20,–5]		
	(200,300]		(-50,-20]		
	(100,200]		(–100,–50]		
	(50,100]		(-200,-100)		
	(20,50]		(-300,-200		
	(5,20]				







25



Nov temp2

- 8

6

2

0

-2

-4 -6

Feb

temp2

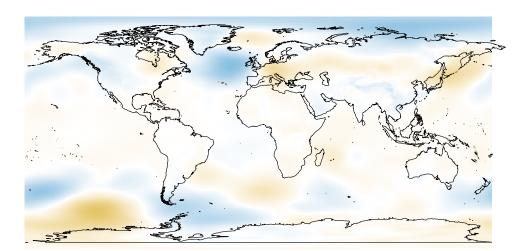
- 8


6


0


-2 -4

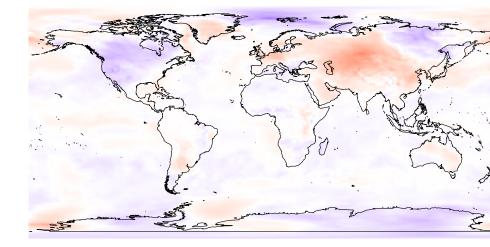
-6

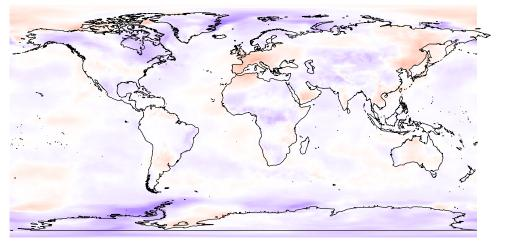


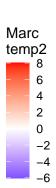




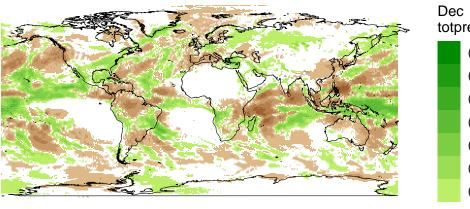


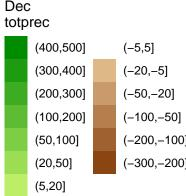












(–5,5] (-20,-5] (-50,-20] (-100,-50] (-200,-100] (-300,-200]

