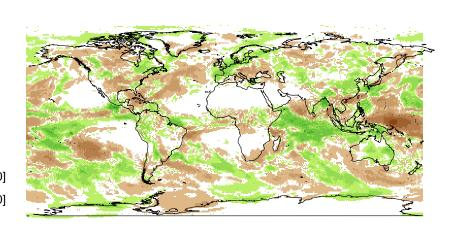
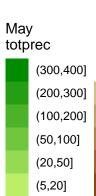
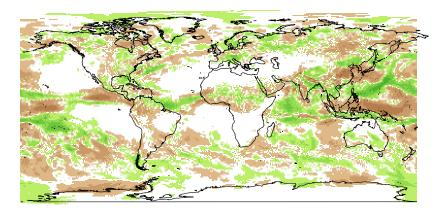


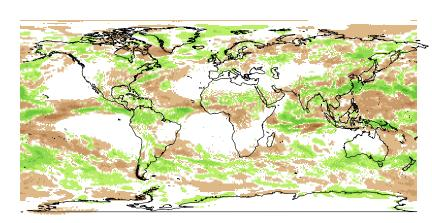
Apr totprec						
		(300,400]		(-5,5]		
		(200,300]		(-20,-5]		
		(100,200]		(-50,-20]		
		(50,100]		(–100,–50]		
		(20,50]		(–200,–100		
		(5,20]		(-300,-200		



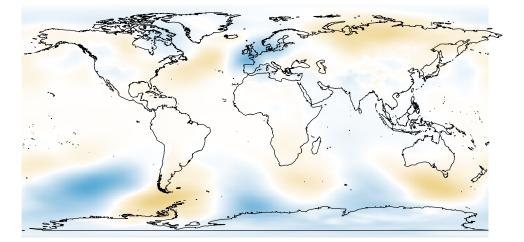


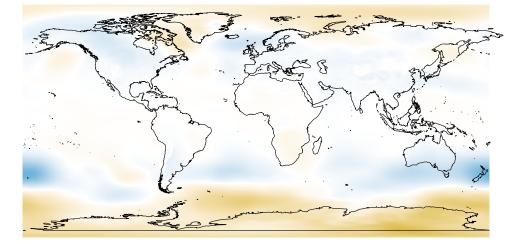


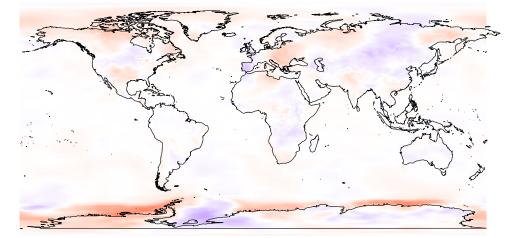
Jul totprec						
	(300,400]		(-5,5]			
	(200,300]		(–20,–5]			
	(100,200]		(–50,–20]			
	(50,100]		(–100,–50]			
	(20,50]		(–200,–100]			
	(5,20]		(-300,-200]			

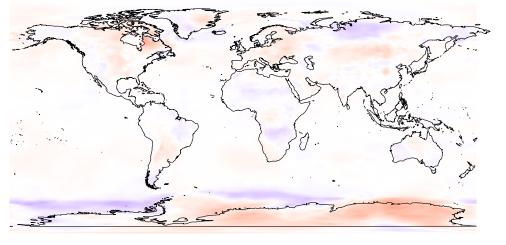


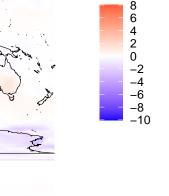
Aug totprec (300,400] (200,300] (100,200] (50,100] (20,50] (5,20]











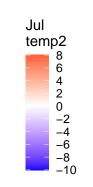
-2 -4 -6 -8 -10


slc


-2 -4 -6 -8 -10

Apr

temp2







May temp2

4

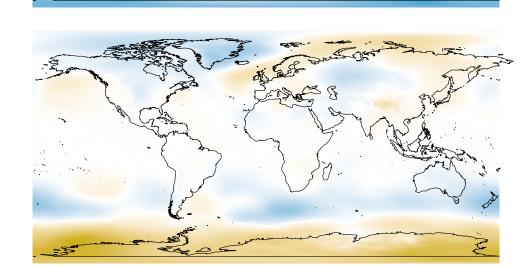
0


-2 -4 -6 -8 -10


Aug temp2


6 4

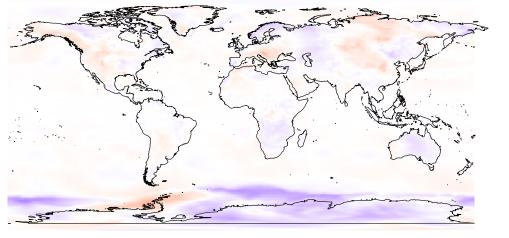
-2 -4 -6 -8 -10

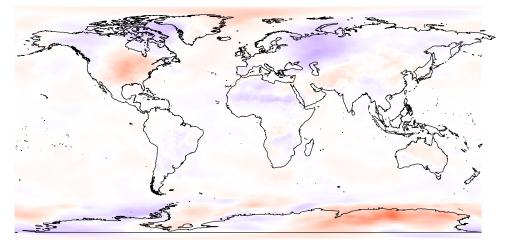







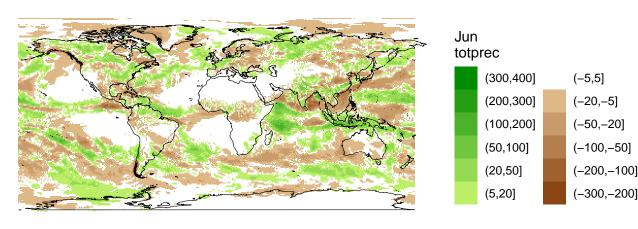




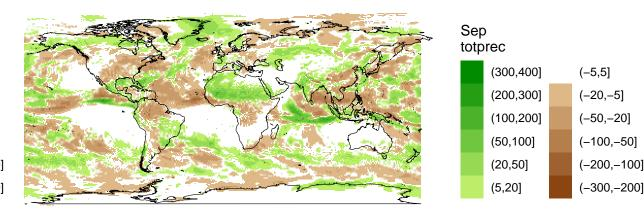








(-5,5] (-20,-5] (-50,-20] (-100,-50] (-200,-100] (-300,-200]



(-5,5]