

| Oc totp | t prec | |
|------------|-----------|-----------|
| | (200,300] | (–20,–5] |
| | (100,200] | (-50,-20] |
| | (50,100] | (–100,–50 |
| | (20,50] | (–200,–10 |
| | (5,20] | (-300,-20 |
| | (-5,5] | |
| | | |

20

16

12

8

0

-4

-8 -12

Jan slp

20

16

12

8

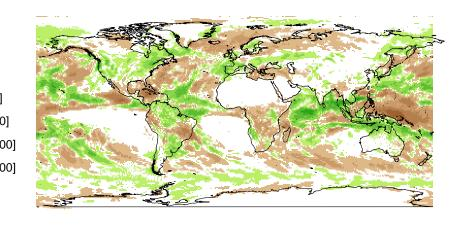
0

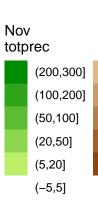
-4 -8 -12

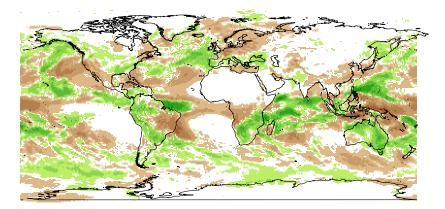
-2 -4 -6 -8 -10

Jan temp2 8 6

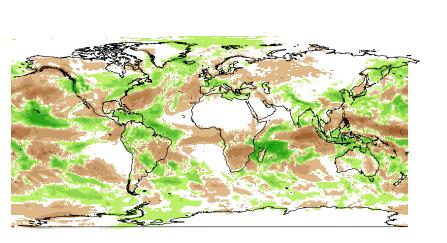
-4 -6 -8 -10

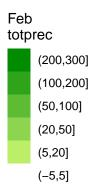








|)] |
|----|
|)] |
| |
| |









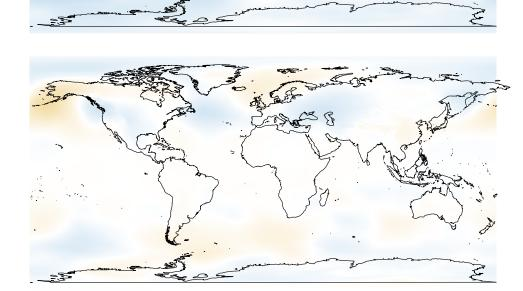
Nov

temp2

4

0

-2 -4 -6 -8 -10



The Co

