

Oct totprec						
		(300,400]		(-5,5]		
		(200,300]		(-20,-5]		
		(100,200]		(-50,-20]		
		(50,100]		(–100,–50]		
		(20,50]		(–200,–100		
		(5,20]		(-300,-200		

16

12

-8

-12

Jan

12

-8

-12

10

8

6 4 2

0

-2 -4 -6 -8

Jan temp2

10

8

6 4

2

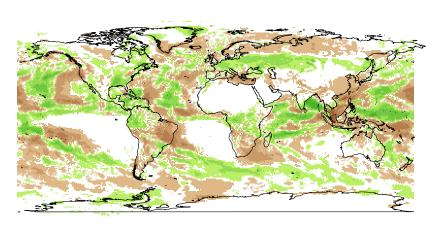
0

-2 -4 -6 -8

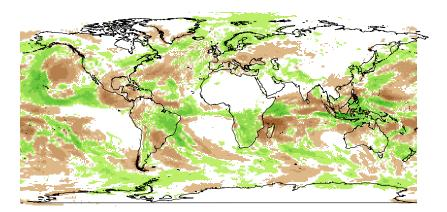
8

slp

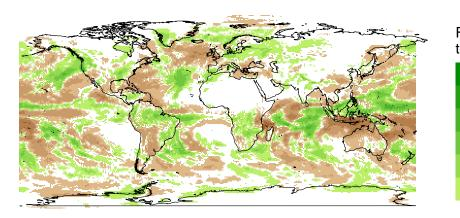
8




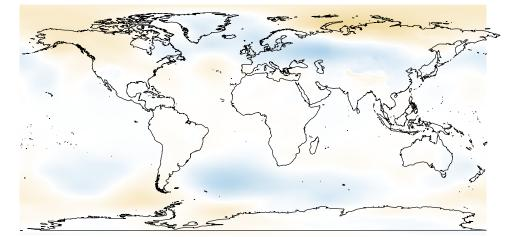
Nov totprec (300,400] (200,300] (100,200] (50,100] (20,50] (5,20]

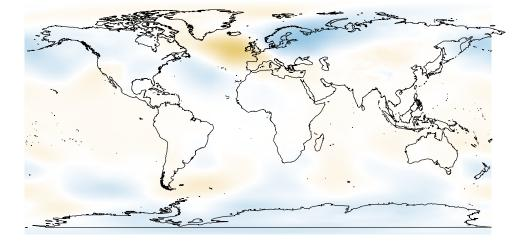


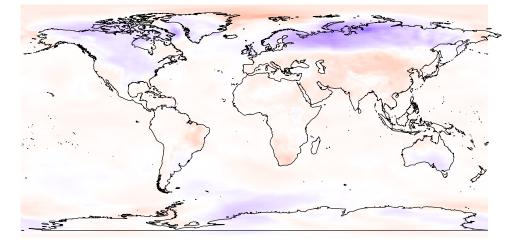
Jan totprec					
	(300,400]		(-5,5]		
	(200,300]		(-20,-5]		
	(100,200]		(-50,-20]		
	(50,100]		(–100,–50]		
	(20,50]		(–200,–100]		
	(5,20]		(–300,–200]		

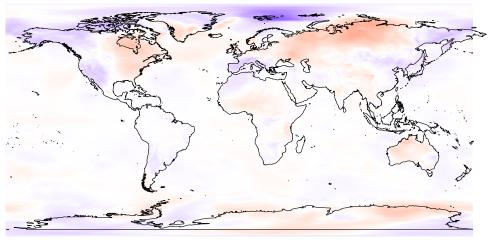


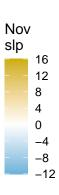















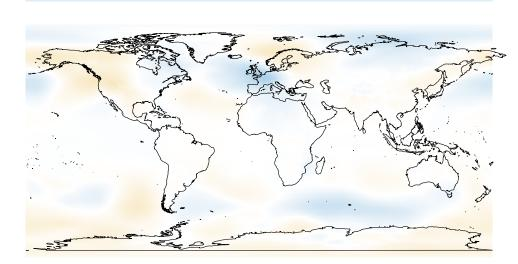
Nov temp2


10


8 6 4

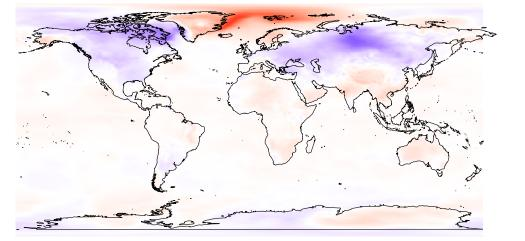
2 0


-2 -4 -6 -8

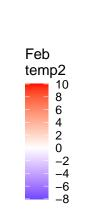


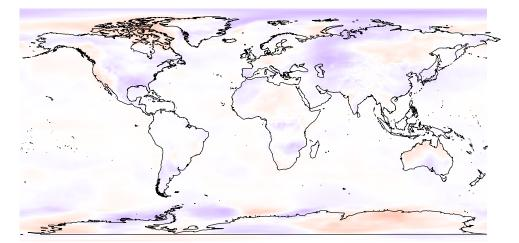







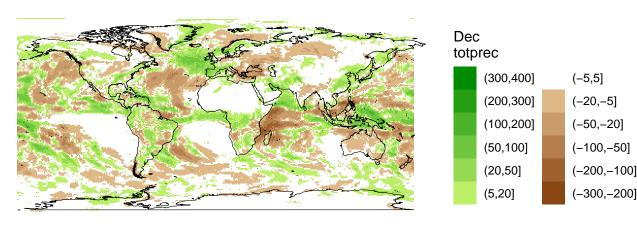


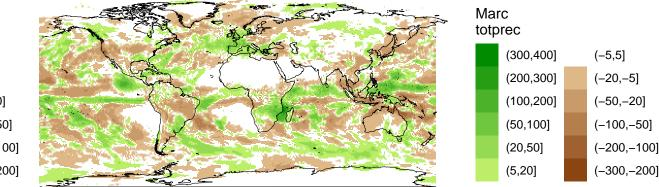






(–5,5] (-20,-5] (-50,-20] (-100,-50] (–200,–100] (-300,-200]





(-5,5] (-20,-5] (-50,-20] (-100,-50] (-200,-100] (-300,-200]