

totprec							
		(400,500]		(-5,5]			
		(300,400]		(-20,-5]			
		(200,300]		(-50,-20			
		(100,200]		(–100,–5			
		(50,100]		(–200,–1			
		(20,50]		(-300,-2			
		(5,20]					

12

-8

Jan

12

-8

-12

- 8

0

Jan

temp2

- 8

6

-2

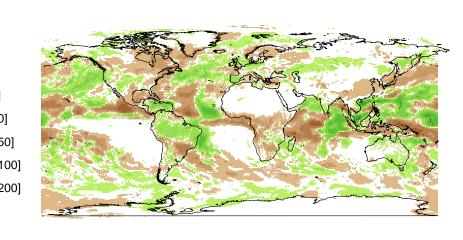
-4

-2

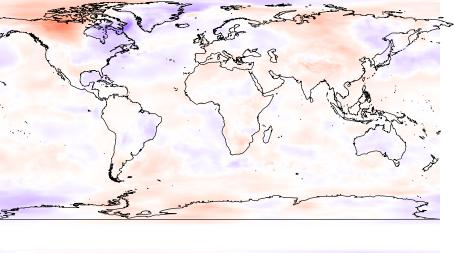
-4

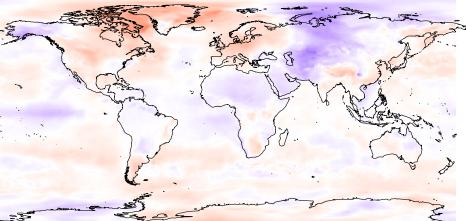
slp


-12

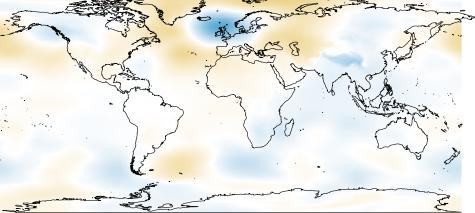


Nov totprec (400,500] (300,400] (200,300] (100,200] (50,100] (20,50] (5,20]



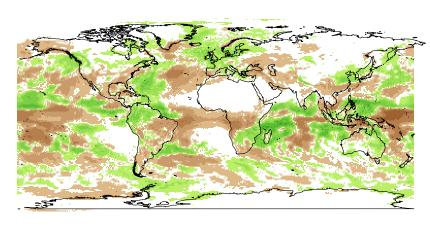








	Jan totprec		
		(400,5	
- 2		(300,4	
Are		(200,3	
		(100,2	

(400,500]		(-5,5]			
(300,400]		(-20,-5]			
(200,300]		(-50,-20]			
(100,200]		(–100,–50]			
(50,100]		(-200,-100]			
(20,50]		(-300,-200]			
(5,20]					



Feb totprec (400,500] (300,400] (200,300] (100,200] (50,100] (20,50] (5,20]





Nov temp2

- 8

0

-2

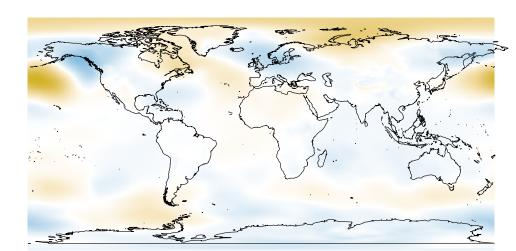
-4 -6


Feb


temp2


- 8

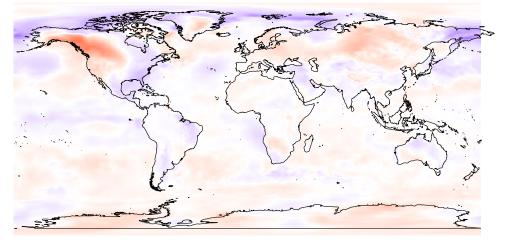
-2 -4

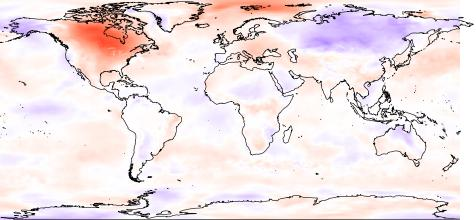





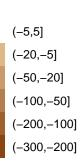


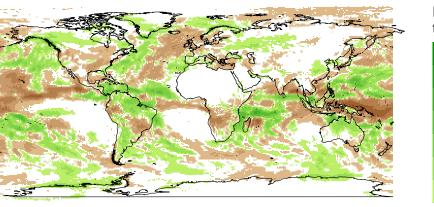


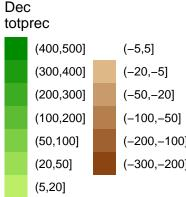












(-5,5] (-20,-5] (-50,-20] (-100,-50] (-200,-100] (-300,-200]

