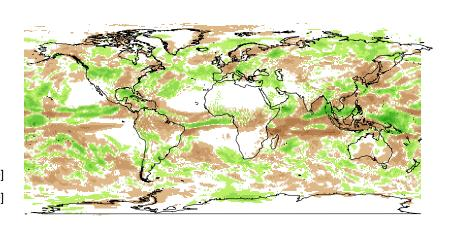
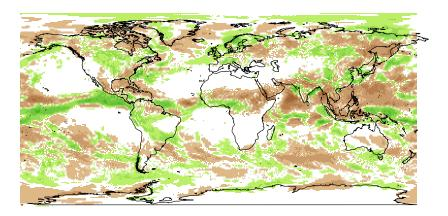


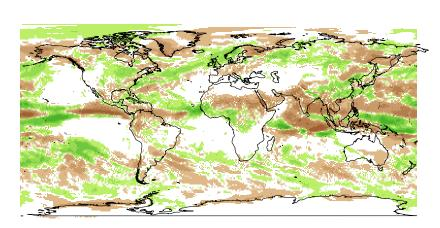
Apr totprec						
		(300,400]		(–5,5]		
		(200,300]		(-20,-5]		
		(100,200]		(-50,-20]		
		(50,100]		(–100,–50]		
		(20,50]		(-200,-100)		
		(5,20]		(-300,-200		

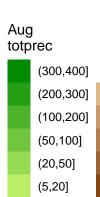


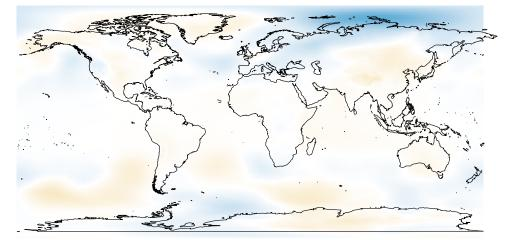
May totprec (300,400] (200,300] (100,200] (50,100] (20,50] (5,20]

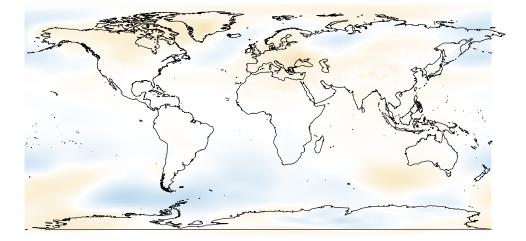


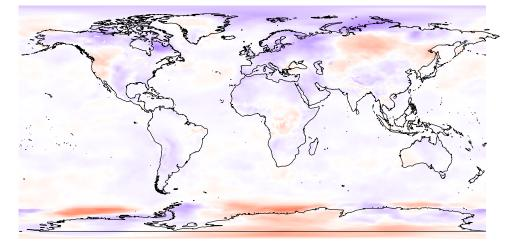
Jul totprec						
	(300,400]		(–5,5]			
	(200,300]		(–20,–5]			
	(100,200]		(–50,–20]			
	(50,100]		(–100,–50]			
	(20,50]		(-200,-100]			
	(5,20]		(-300,-200]			

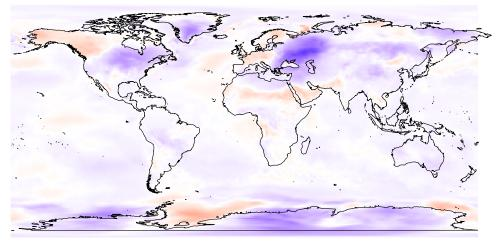


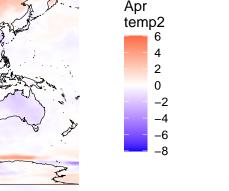


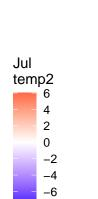










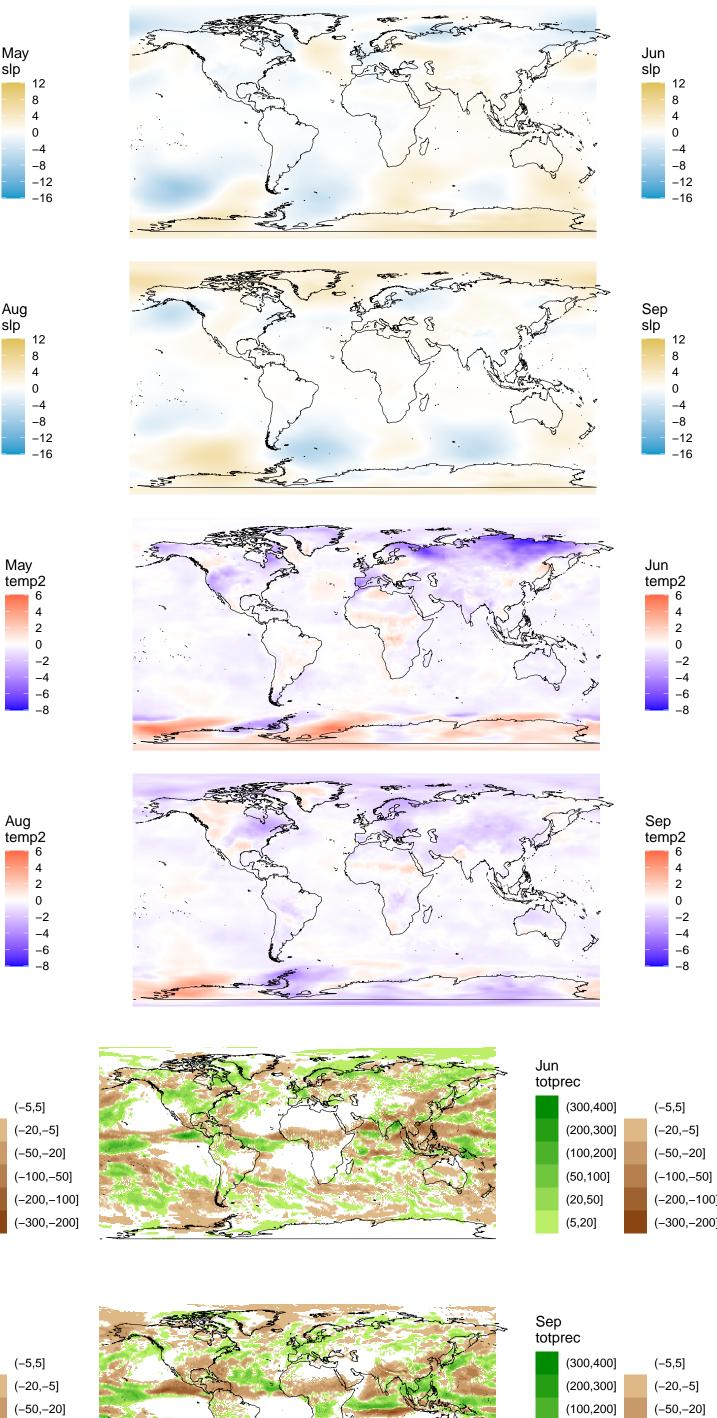


-8

-12 -16

-8

-12 -16



(-50,-20] (–100,–50] (-200,-100] (-300,-200]

