

Oct totprec						
		(200,300]		(-20,-5]		
		(100,200]		(-50,-20		
		(50,100]		(–100,–5		
		(20,50]		(-200,-1		
		(5,20]		(-300,-2		
		(-5,5]				

-2 -4 -6 -8 -10 -12

Jan

slp

-2 -4 -6 -8 -10 -12

8

0

Jan

temp2

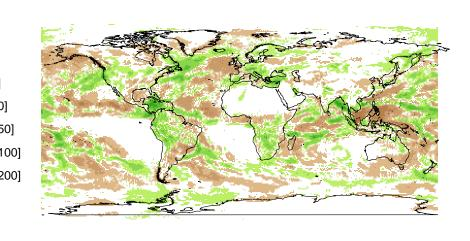
8

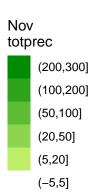
6

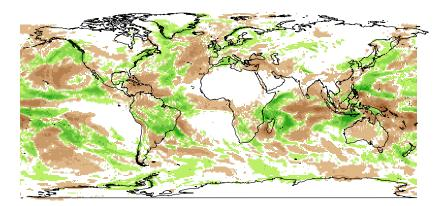
0

-2 -4

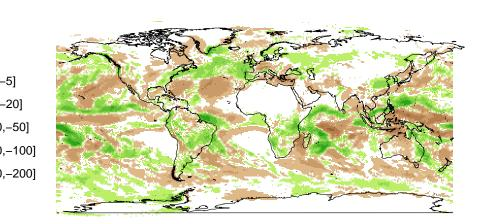
-2 -4 -6

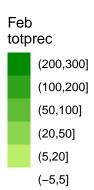


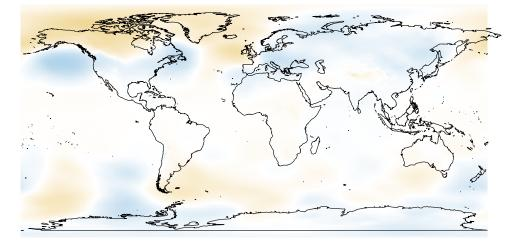


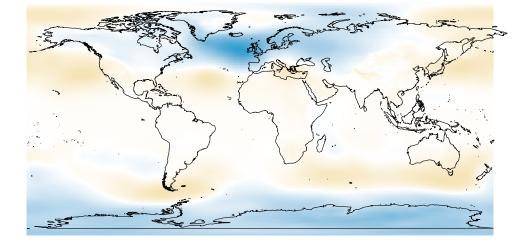


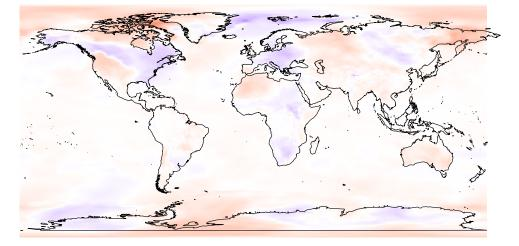
Jan otprec						
	(200,300]		(-20,-5]			
	(100,200]		(-50,-20]			
	(50,100]		(–100,–50]			
	(20,50]		(-200,-100]			
	(5,20]		(-300,-200]			
	(-5,5]					

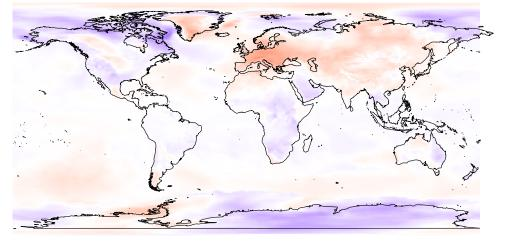

















Nov temp2

- 8

6

2 0

-2 -4 -6

Feb

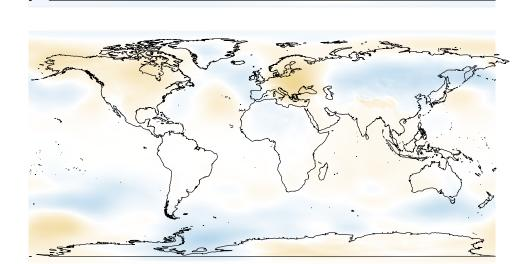
temp2


8


2

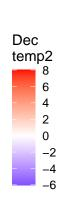
0

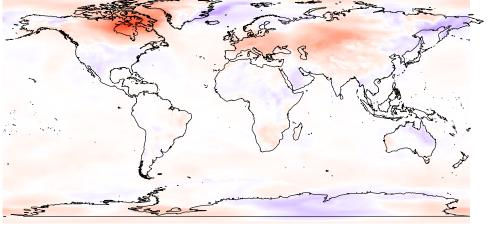
-2 -4 -6

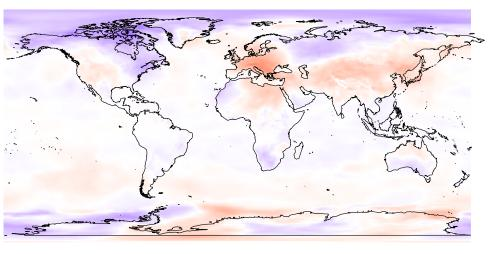


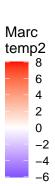




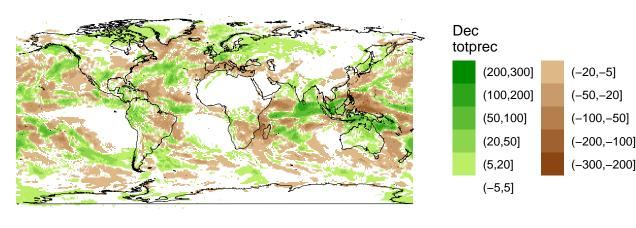












(-20,-5] (-50,-20] (–100,–50] (-200,-100] (-300,-200]

