

Oct totprec						
		(300,400]		(–5,5]		
		(200,300]		(-20,-5]		
		(100,200]		(-50,-20]		
		(50,100]		(–100,–50]		
		(20,50]		(-200,-100		
		(5,20]		(-300,-200		

20

16

12 8

0

Jan slp

> 20 16

12

0

-4 -8 -12 -16

8

6

4

0

-2

-4

-6

Jan

temp2

8

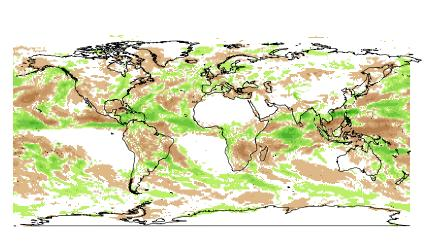
6


0

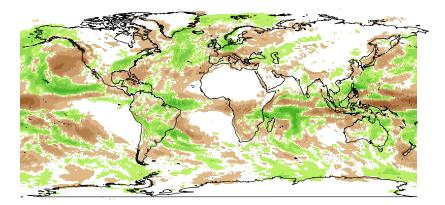
-2

-4

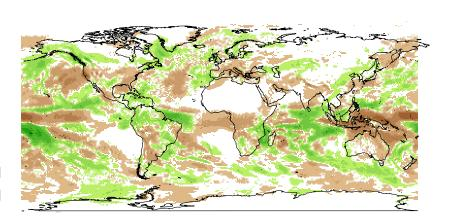
-4 -8 -12 -16



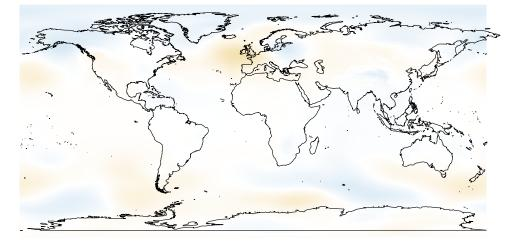


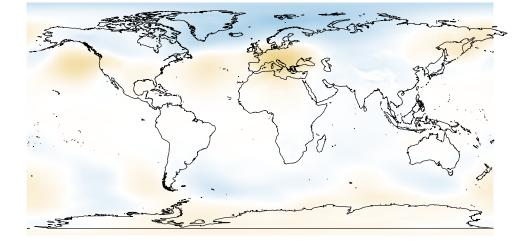


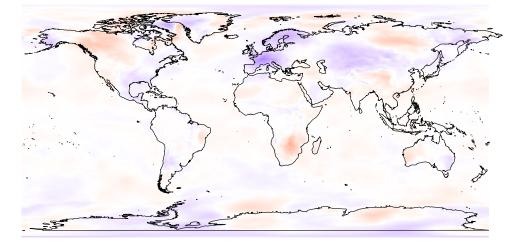
Jan totprec						
	(300,400]		(-5,5]			
	(200,300]		(–20,–5]			
	(100,200]		(–50,–20]			
	(50,100]		(–100,–50]			
	(20,50]		(–200,–100]			
	(5,20]		(-300,-200]			

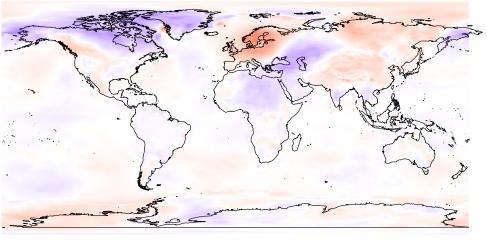



Feb totprec (300,400] (200,300] (100,200] (50,100] (20,50] (5,20]














Nov temp2

- 8

6

4

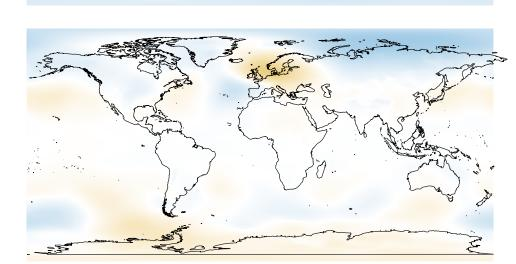
2


0


-2

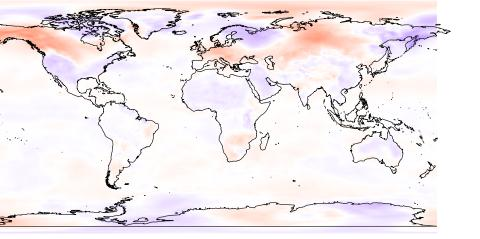
-4


-6




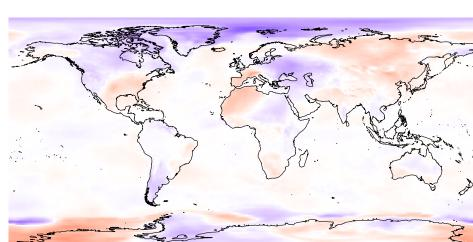


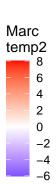




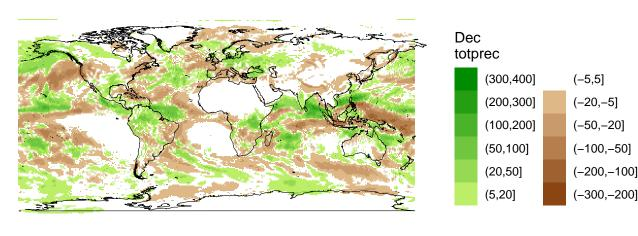








(–5,5] (-20,-5] (-50,-20] (-100,-50] (-200,-100] (-300,-200]



(-5,5] (-20,-5] (-50,-20] (–100,–50] (-200,-100] (-300,-200]

