

-2 -4 -6 -8 -10

Jan slp

> -2 -4 -6 -8 -10

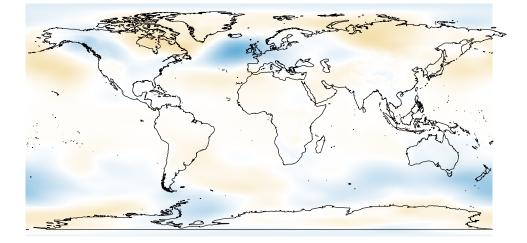
Oct temp2

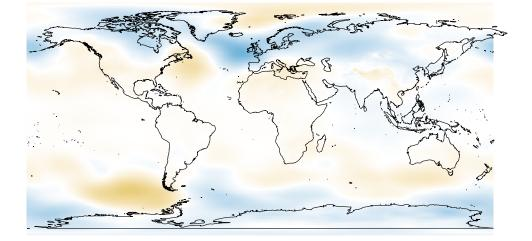
- 8

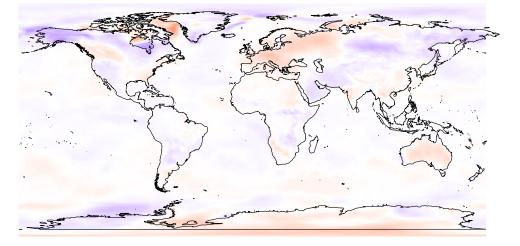
0

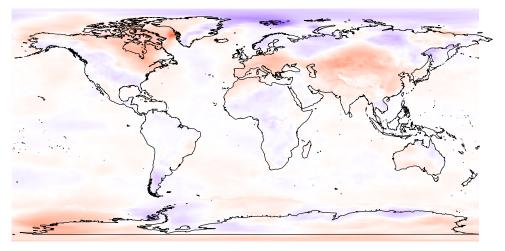
-2

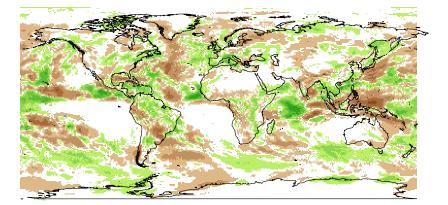
-4



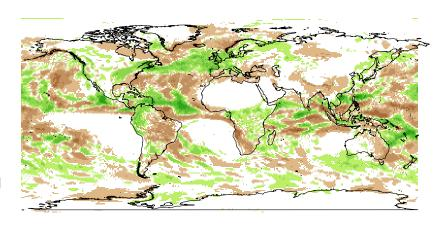




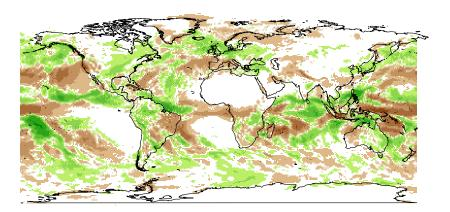




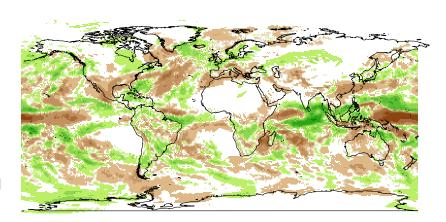
Oct totprec					
	(200,300]		(-5,5]		
	(100,200]		(–20,–5]		
	(50,100]		(-50,-20]		
	(20,50]		(–100,–50]		
	(5,20]		(–200,–100		

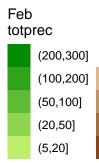



Nov totprec (200,300] (100,200] (50,100] (20,50] (5,20]




Jan totprec					
	(200,300]		(–5,5]		
	(100,200]		(-20,-5]		
	(50,100]		(-50,-20]		
	(20,50]		(–100,–50]		
	(5,20]		(-200,-100]		









Nov temp2

- 8

0

-2

-4 -6

Feb

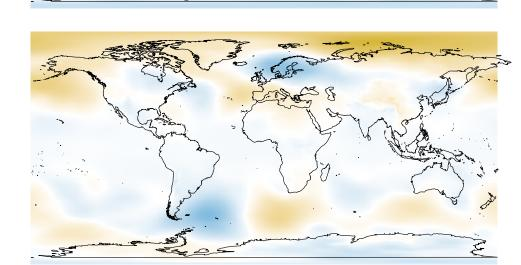
temp2


- 8


0

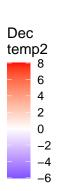
-2 -4

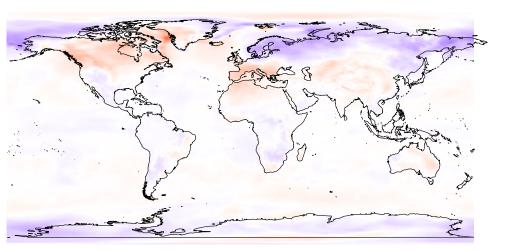
-6

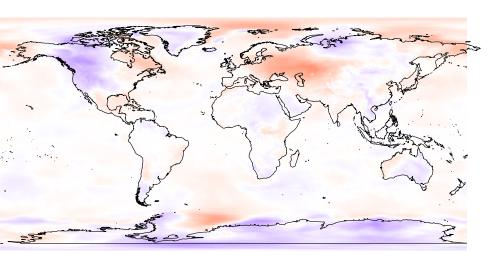


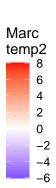


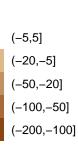


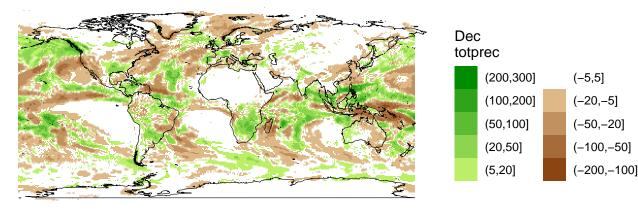












(-5,5] (-20,-5] (-50,-20] (-100,-50] (-200,-100]

