

Oct totprec						
		(200,300]		(–20,–5]		
		(100,200]		(–50,–20]		
		(50,100]		(–100,–50		
		(20,50]		(–200,–10		
		(5,20]		(-300,-20		
		(-5,5]				

20

16

12

8

0

Jan slp

20

16

12

8

0

-4 -8 -12

6

4

-2 -4 -6

Jan

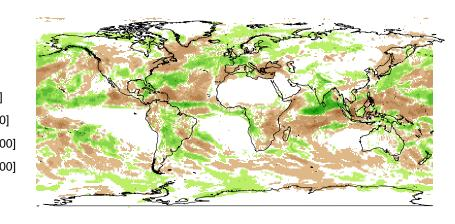
temp2

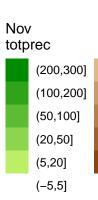
6

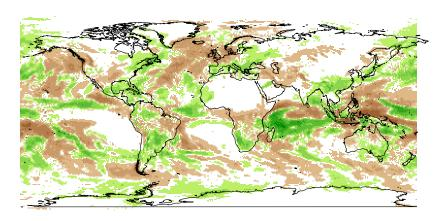
4

-2 -4 -6

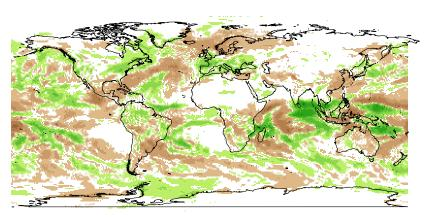
-4 -8 -12

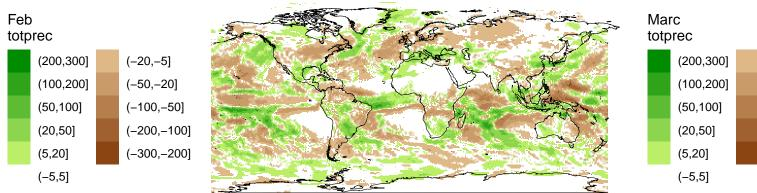








Jan totprec							
	(200,300]		(-20,-5]				
	(100,200]		(-50,-20]				
	(50,100]		(–100,–50]				
	(20,50]		(-200,-100]				
	(5,20]		(-300,-200]				
	(–5,5]						









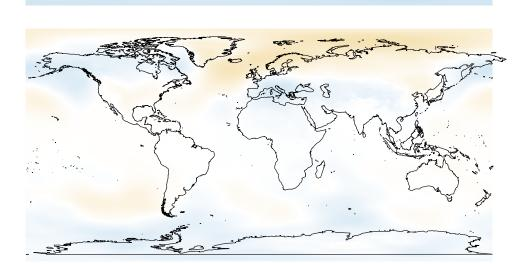
Nov temp2


6


4

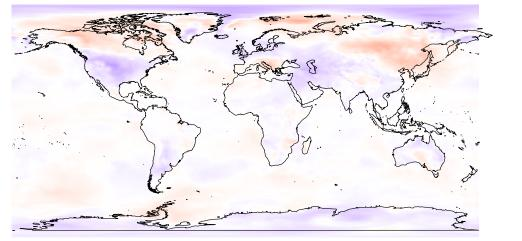
2 0


-2 -4 -6

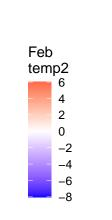


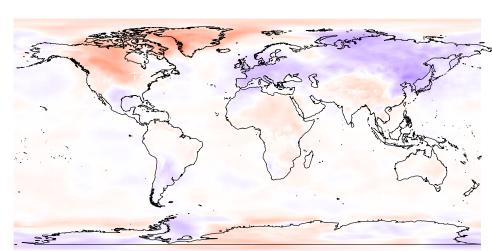















(-20,-5]

(-50,-20]

(–100,–50]

(-200,-100] (-300,-200]

(-20,-5] (-50,-20] (-100,-50] (-200,-100] (-300,-200]

