

Apr totp	orec	
	(200,300]	(-20,-5]
	(100,200]	(-50,-20]
	(50,100]	(–100,–50]
	(20,50]	(-200,-100
	(5,20]	(-300,-200
	(–5,5]	

-12 -16

-8

-12 -16

- 8

4

-2 -4 -6

Jul

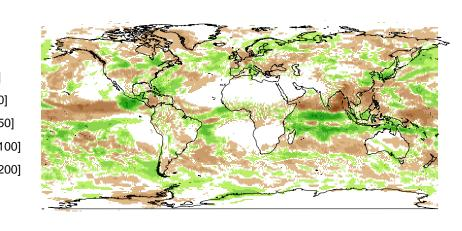
temp2

- 8

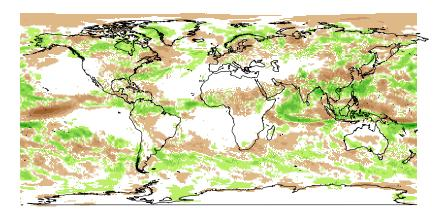
4 2

0

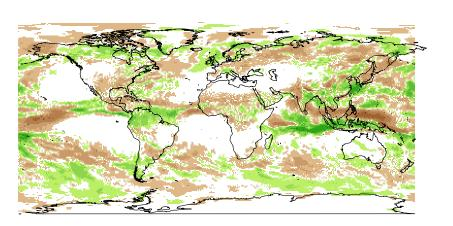
-2 -4 -6

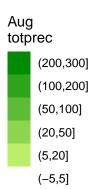


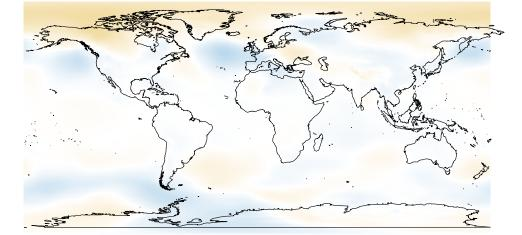
May totprec (200,300] (100,200] (50,100] (20,50] (5,20] (–5,5]

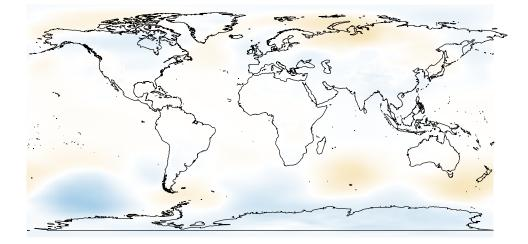


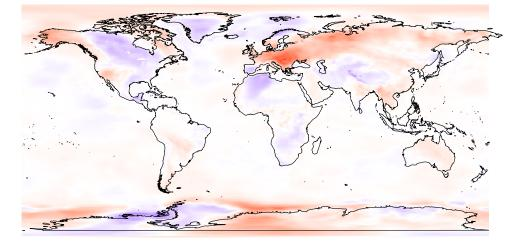
Jul totprec					
	(200,300]		(-20,-5]		
	(100,200]		(-50,-20]		
	(50,100]		(–100,–50]		
	(20,50]		(–200,–100]		
	(5,20]		(-300,-200]		
	(-5,5]				

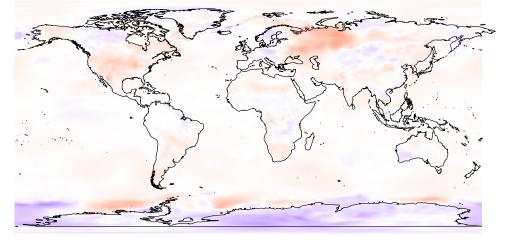


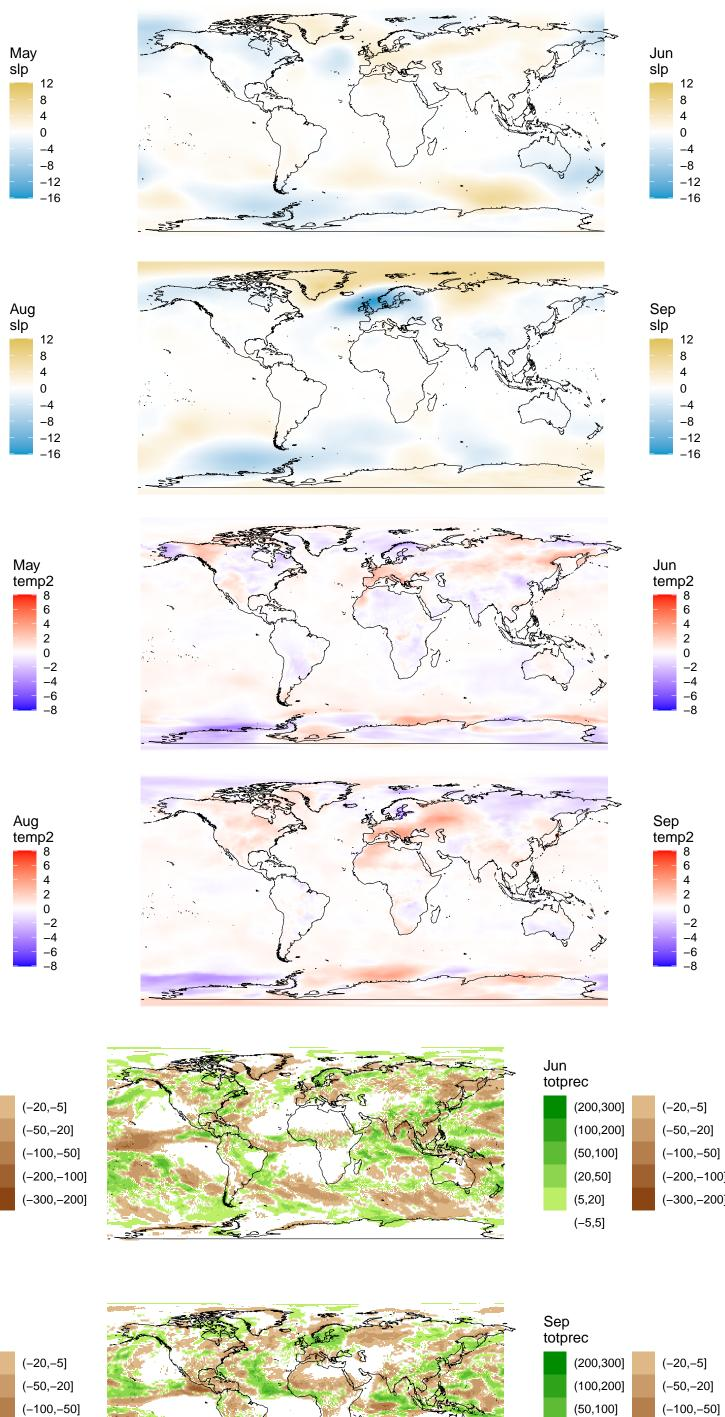




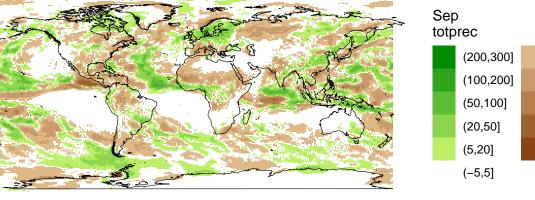








(–100,–50] (-200,-100] (-300,-200]



(-200,-100]

(-300,-200]