

Oct totp	rec	
	(200,300]	(-5,5]
	(100,200]	(–20,–5]
	(50,100]	(-50,-20]
	(20,50]	(–100,–50]
	(5,20]	(–200,–100

16

12

-4

-8

Jan

slp

12

-8

8

6

0

-2 -4

-6

Jan temp2

8

6

0

-2

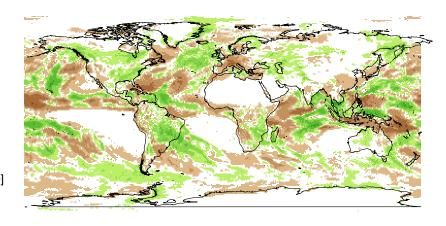
-4

-12

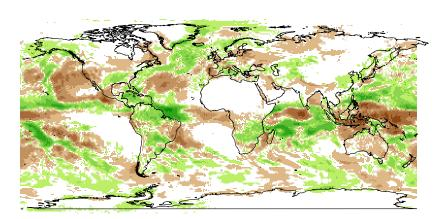
8

-12

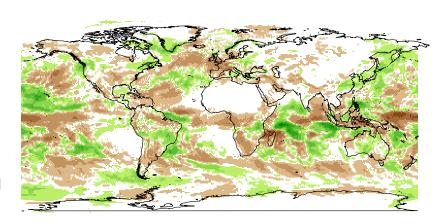
8

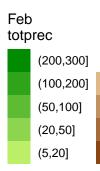



Nov totprec (200,300] (100,200] (50,100] (20,50] (5,20]




Jan totprec					
	(200,300]		(–5,5]		
	(100,200]		(-20,-5]		
	(50,100]		(-50,-20]		
	(20,50]		(–100,–50]		
	(5,20]		(-200,-100]		

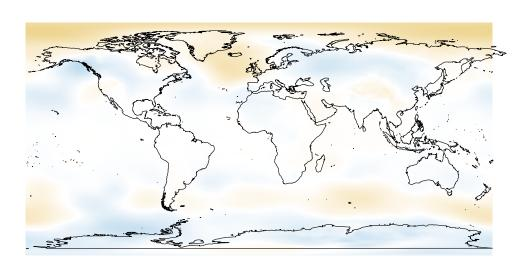







25







Dec slp

16

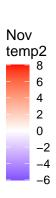
12

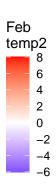
8

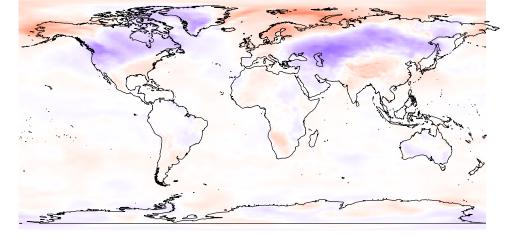
4 0

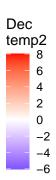
-4

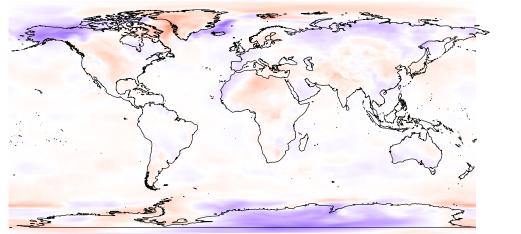
-8 -12

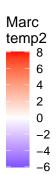




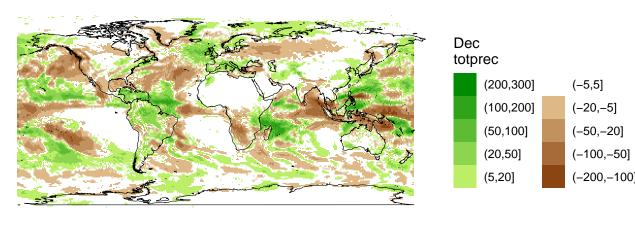












(-5,5] (-20,-5] (-50,-20] (-100,-50] (-200,-100]

