

Oct totprec							
		(200,300]		(-20,-5]			
		(100,200]		(-50,-20]			
		(50,100]		(–100,–50]			
		(20,50]		(-200,-100]			
		(5,20]		(-300,-200]			
		(-5,5]					

10

8

6 4

0

-2 -4 -6 -8

Jan

slp

10

6

0

-2 -4 -6 -8

8

6 4

0

-2 -4 -6 -8

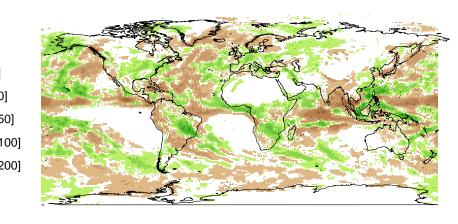
Jan

8

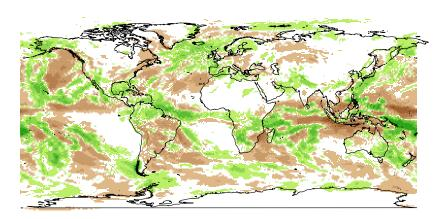
6 4

0

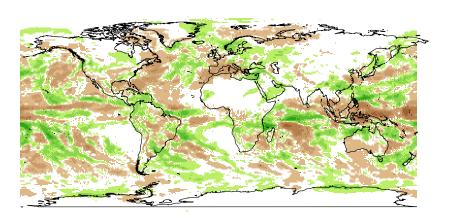
-2 -4 -6 -8

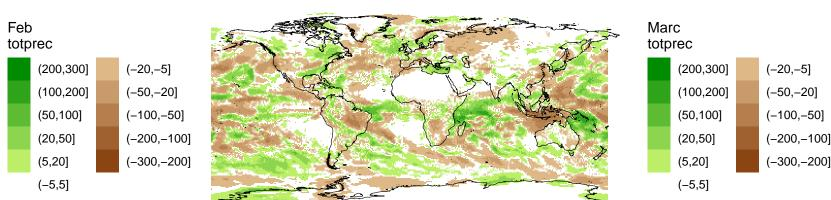



Nov totprec (200,300] (100,200] (50,100] (20,50] (5,20] (–5,5]




Jan totprec							
		(200,300]		(-20,-5]			
		(100,200]		(-50,-20]			
		(50,100]		(–100,–50]			
		(20,50]		(-200,-100]			
		(5,20]		(-300,-200]			
		(–5,5]					









Nov temp2 10

8 6 4

2

0

Feb temp2

10

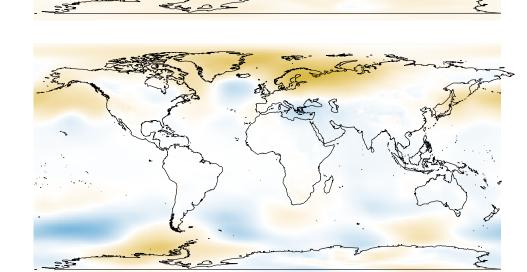
8


6 4 2


0

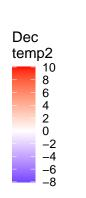
-2 -4 -6 -8

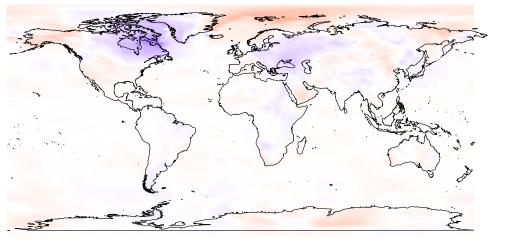
-2 -4 -6 -8

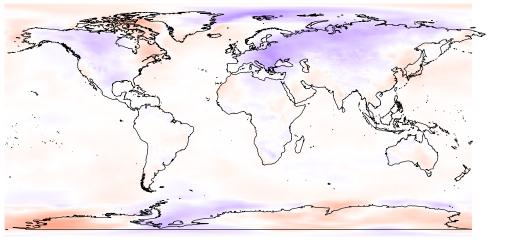















(-20,-5] (-50,-20] (-100,-50] (-200,-100] (-300,-200]

