

Oct totprec							
		(300,400]		(-5,5]			
		(200,300]		(-20,-5]			
		(100,200]		(-50,-20]			
		(50,100]		(–100,–50]			
		(20,50]		(–200,–100			
		(5,20]		(-300,-200			

4

0 -4 -8 -12

Jan slp

4

0

-4 -8 -12

6

4

2

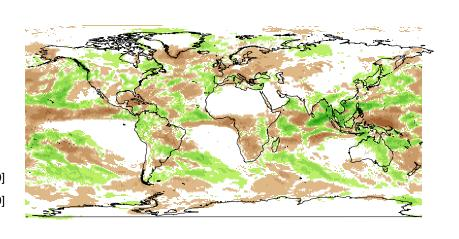
0

Jan temp2 6

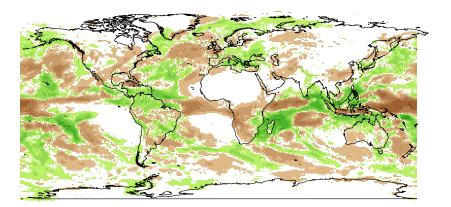
4

-2 -4 -6

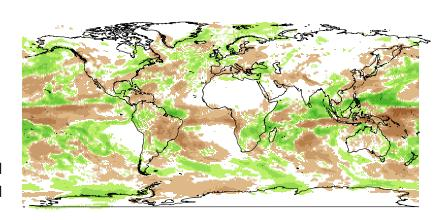
-2 -4 -6

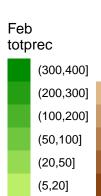


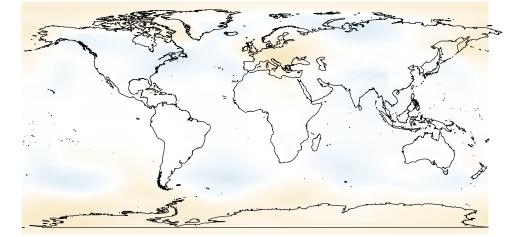
Nov totprec (300,400] (200,300] (100,200] (50,100] (20,50] (5,20]

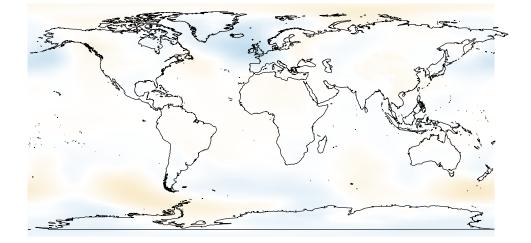


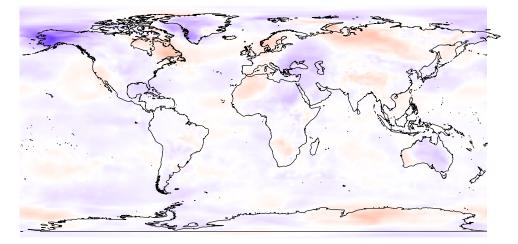
Jan totprec							
		(300,400]		(-5,5]			
		(200,300]		(–20,–5]			
		(100,200]		(-50,-20]			
		(50,100]		(–100,–50]			
		(20,50]		(–200,–100]			
		(5,20]		(-300,-200]			

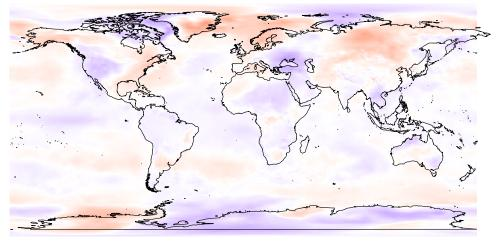








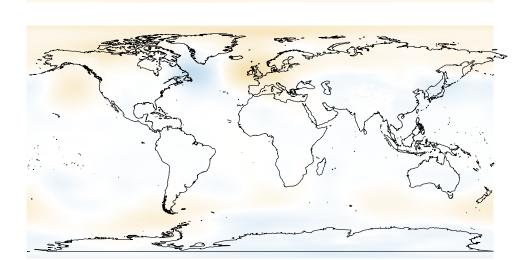









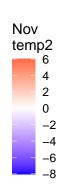


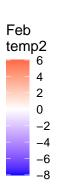


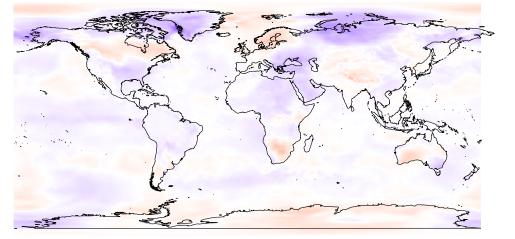



Dec slp

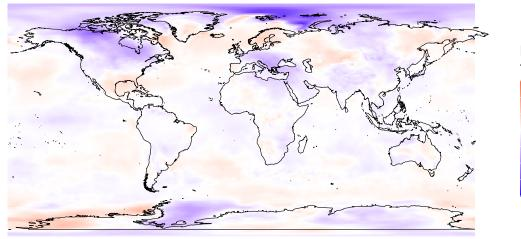


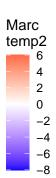




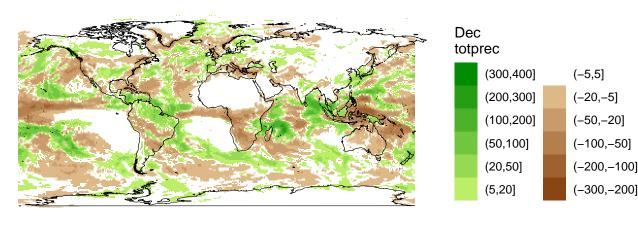








(–5,5] (-20,-5] (-50,-20] (-100,-50] (-200,-100] (-300,-200]



(–5,5] (-20,-5] (-50,-20] (–100,–50] (-200,-100] (-300,-200]

